BOMANN[®]

Home Appliances 2017





CONTENT



Coffee machines	14
Coffee grinder	18
Espresso machine	17
Kettle	19
Milk frother	18
Water kettle	23



Automatic toasters	25
Crêpe maker	28
Egg boiler	32
Ice cream cone maker	28
Ice cube maker	31
Muffin maker	29
Multigrill	30
Pepper/salt mill	32
Sandwich toaster	29
Soft ice maker	31
Waffle maker	27
Yogurt maker	31



Automatic juicer	49
Bag sealer	52
Citrus fruit squeezer	49
Deep fat fryers	52
Fondue deep fat pan	52
Food dryer	51
Food processor	45
Food slicer	32
Hand blender	33
Hand blender sets	34

Hand mixer	37
Hand mixer sets	39
Kitchen scales	51
Kneading machine	40
Mincer	46
Multi express	35
Multi chopper	35
Smoothie maker	48
Universal mixer	47



Bread maker	55
Barbecue standing grill	60
Barbecue table grill	61
Built-in microwaves	
with grill	69
Contact grill	57
Convection oven	63
Vertical doner multigrill	62
Gas grill	62
Hot dog maker	56
Hotplates	71
Induction hot plates	72
Microwaves	66
Mini kitchen	65
Mini oven	63
Multi oven	64
Multi pizza oven	64
Raclette grills	59
Rice boiler	55
Steam cooker	56
Party pans	58



Steam irons	74
Mini-washing machine	78
Steam ironing unit	77
Textile cleaner	73
Fabric steamer	78



Battery floor vacuum cleaner	83
Battery vacuum cleaner	81
Floor vacuum cleaner	84
Hand vacuum cleaner	82
High pressure cleaner	80
Steam cleaner	79
Steam mop	80
Wet and dry cleaner	89
Window cleaner	81



Bathroom scales	89
Foot massage equipment	90
Hair and beard trimmer	91
Hot air styler	92
Hair dryer	93
Nose and ear hair remover	91



Accessoires	100
Air dehumidifier	96
Cool boxes	98
Ventilators	95
Wine cooler	99
Fan heater	96




Kettle WK 1566 CB => page 21













Coffee machine KA 1575 CB

- For 8–10 cups of coffee (approx. 1,25 litre)
- Anti-drip protection
- Swivel filter
- On/off switch with indicator light (blue illuminated)
- Water level indicator
- Heating plate with automatic switch-off
- 230 V, 50 Hz, 870 W max.

Automatic toaster TA 1577 CB

- Compact 2-slice toaster
- Cool touch housing
- Bun warmer (removable)
- Defrost/reheat/quick-stop function
- Continuously adjustable browning
- 3 indicator lights (blue illuminated)
- Automatic/manual switch-off
- Crumb drawer
- Cord storage
- 230 V, 50 Hz, 870 W max.

Kettle WK 1576 CB

- Max. capacity 1.7 litre
- Simple handling due to cable-free technology – easy to pour in and out
- Safety hinged lid
- Lime filter (removable)
- On/off switch (blue illuminated)
- Stainless steel heating element
- Automatic/manual switch-off
- External water level indicator
- Base station with cord storageEvaporation/overheating protection
- 230 V, 50 Hz, 2200 W



Coffee machine KA 1575 CB

- For 8–10 cups of coffee (approx. 1.25 litre)
- Anti-drip protection
- Swivel filter
- On/off switch with indicator light (blue illuminated)
- Water level indicator
- Heating plate with automatic switch-off
- 220–240 V, 50/60 Hz, 730–870 W

Automatic toaster TA 1577 CB

- Compact 2-slice toaster
- Cool touch housing
- Bun warmer (removable)
- Defrost/reheat/quick-stop function
- Continuously adjustable browning
- 3 indicator lights (blue illuminated)
- Automatic/manual switch-off
- Crumb drawer
- Cord storage
- 230 V, 50 Hz, 870 W max.

Kettle WK 1576 CB

WIK 1370 CD

- Max. capacity 1.7 litre
- Simple handling due to cable-free technology – easy to pour in and out
- Safety hinged lid
- Lime filter (removable)
- On/off switch (blue illuminated)
- Stainless steel heating element
- Automatic/manual switch-off
- External water level indicatorBase station with cord storage
- Evaporation/overheating protection
- 230 V, 50 Hz, 2200 W



ST/WA 1364 CB





ST 1372 CB



TA 1371 CB






KA 1370 CB



KA 1367 CB









Coffee machine KA 1501 CB

- For 8–10 cups of coffee
- Anti-drip protection
- On/off switch with indicator light
- Swivel filter
- Water level indicator
- Heating plate with automatic switch-off
- 220-240 V, 50/60 Hz, 730-870 W
- WxHxD approx. 210 x 300 x 220 mm

Kettle WK 1502 CB

- Max. capacity 1.7 litre
- Cordless, for easy using
- Nylon filter (removable)
- On/off switch with indicator light
- Automatic/manual switch-off
- 2 external water level indicators
- Evaporation/overheating protection
- 220-240 V, 50 Hz, 1850-2200 W
- WxHxD approx. 250 x 265 x 135 mm

Automatic toaster TA 1503 CB

- 2-slice toaster
- Cool touch housing
- Continuously adjustable thermostat
- Defrost/reheat/quick-stop function
- Lift function
- Crumb drawer (removable)
- Bun warmer (integrated)
- Base station with cord storage
- 230 V, 50 Hz, 800 W
- WxHxD approx. 275 x 180 x 180 mm



Art. no. 615 001 EAN 4 004 47 4 004 470 150 018 ■ Sales Packaging WxHxD approx. 515 x 312 x 240 mm





■ For 8–10 cups of coffee

KA 1580 CB

- (approx. 1.25 litre) ■ Stainless steel insert
- Anti-drip protection
- Filter holder (removable)
- On/off switch with indicator light (blue illuminated)
- Water level indicator
- Heating plate with automatic switch-off
- 220-240 V, 50/60 Hz, 1000 W

TA 1582 CB

- 2-slice toaster
- Stainless steel insert
- Cool touch housing
- Bun warmer (integrated)
- Defrost/reheat/quick-stop function
- Continuously adjustable thermostat
- 3 indicator lights (blue illuminated)
- Centring function
- Automatic/manual switch-off
- Crumb drawer
- Cord storage
- **220–240 V, 50/60 Hz, 720–850 W**

Kettle WKS 1581 CB

- Max. capacity 1.5 litre
- Stainless steel insert
- Simple handling due to cable-free technology - easy to pour in and out
- 360° connector
- Lockable safety hinged lid with one-handed operation
- Lime filter (removable)
- On/off switch (blue illuminated)
- Concealed stainless steel heating element
- Automatic/manual switch-off
- 2 external water level indicators
- Base station with cord storage
- Evaporation/overheating protection
- 220-240 V, 50/60 Hz, 1850-2200 W















14

1-cup coffee machine KA 180 CB

- "Coffee to go" simple, quick, and fresh, with the familiar taste of an aromatic filter coffee
- Ideal for camping, in the office, at home or on the way
- Incl. thermo stainless steel cup with drink opening and heat insulated aroma seal lid
- 300 ml capacity
- Permanent nylon filter (removable)
- Cup fits virtually all standard cup holders
- Rubberized "Soft Touch" handle
- On/off switch
- Automatic power off
- Indicator light
- 220-240 V, 50 Hz, 420 W
- WxHxD approx. 155 x 235 x 150 mm

1 cup coffee machine **KA 201 CB**

- 1 cup coffee machine for filter coffee
- Space-saving design (ideal when out and about)
- Includes one ceramic cup
- Permanent nylon filter (removable)
- On/off switch with indicator light
- Automatic power off
- Nonslip tray (removable)
- 220-240 V, 50 Hz, 270-330 W
- WxHxD approx. 130 x 175 x 155 mm

Coffee machine KA 165 CB

- For 10-12 cups of coffee (approx. 1.5 litre)
- Anti-drip protection
- Swivel filter
- On/off switch with indicator light
- Water level indicator
- Heating plate with automatic switch-off
- Transparent water container
- Evaporation protection
- 230 V, 50 Hz, 800 W
- WxHxD approx. 165 x 285 x 225 mm









Coffee machine KA 1575 CB

- For 8–10 cups of coffee (approx. 1,25 litre)
- Anti-drip protection
- Swivel filter
- On/off switch with indicator light (blue illuminated)
- Water level indicator
- Heating plate with automatic switch-off
- 220-240 V, 50/60 Hz, 730-870 W
- WxHxD approx. 165 x 300 x 250 mm

Coffee machine KA 183 CB

- For 12–14 cups of coffee (approx. 1.5 litre)
- Anti-drip protection
- Filter holder (removable)
- On/off switch (illuminated)
- Water level indicator
- Heating plate with automatic switch-off
- Cord storage
- 230 V, 50 Hz, 900 W
- WxHxD approx. 190 x 330 x 205 mm

Coffee machine KA 1580 CB

- For 8–10 cups of coffee (approx. 1.25 litre)
- Stainless steel insert
- Anti-drip protection
- Filter holder (removable)
- On/off switch with indicator light (blue illuminated)
- Water level indicator
- Heating plate with automatic switch-off
- 220-240 V, 50/60 Hz, 1000 W
- WxHxD approx. 185 x 310 x 260 mm



Can also be combined as a suitable breakfast set



Art. no. 601 830 4 004 470 018 301 Art. no. 601 833 4 004 470 018 332

PU₆ PU 6

Art. no. 615 801 4 004 470 158 014

Can also be combined as a suitable breakfast set

PU₆

WKS 1581 CB

















Coffee machine KA 1369 CB

- For 12–14 cups of coffee (approx. 1.5 litre)
- High-quality stainless steel application
- Anti-drip protection
- Filter holder (removable)
- On/off switch with indicator light (blue illuminated)
- Water level indicator
- Heating plate with automatic switch-off
- 220-240 V, 50/60 Hz, 900 W
- WxHxD approx. 180 x 325 x 260 cm

Coffee machine KA 1565 CB

- For 8–10 cups of coffee (approx. 1.2 litre)
- Stainless steel insert and lid
- Anti-drip protection
- Filter holder (removable)
- On/off switch with indicator light
- Water level indicator
- Heating plate with automatic switch-off
- 220-240 V, 50 Hz, 900 W
- WxHxD approx. 195 x 335 x 220 mm

Coffee machine KA 1367 CB

- For 15 cups of coffee (approx. 1.7 litre)
- Stainless steel front
- Programmable 24-hour LCD digital timer
- Anti-drip protection
- Filter holder (removable)
- 4 control buttons (illuminated)
- Heating plate with automatic switch-off
- Water level indicator
- **230 V, 50 Hz, 1000 W**
- WxHxD approx. 220 x 375 x 240 mm



Can also be combined as a suitable kitchen set



Programmable 24-hour



PU 4

4 004 470 156 515



Art. no. 613 671 4 004 470 136 715











Thermo coffee machine KA 168 CB

- For 8-10 cups of coffee (approx. 1.0 litre)
- Thermo jug (double-walled)
- Anti-drip protection
- Filter holder (removable)
- On/off switch with indicator light
- Automatic power off
- Water level indicator
- 220-240 V, 50/60 Hz, 730-870 W
- WxHxD approx. 185 x 340 x 210 mm

Thermo coffee machine KA 1370 CB

- For 8–10 cups of coffee (approx. 1.2 litre)
- Stainless steel thermo jug (doublewalled) with aroma seal - drinks remain hot for longer
- High-quality stainless steel application
- Anti-drip protection
- Filter holder (removable)
- On/off switch with indicator light (blue illuminated)
- Automatic power off
- Water level indicator
- 220-240 V, 50 Hz, 800 W
- WxHxD approx. 180 x 325 x 260 cm

Espresso machine ES 1185 CB

- Espresso and cappuccino pump machine
- Stainless steel front
- Swiveling stainless steel steam nozzle with foaming and hot water function
- Steam volume steplessly adjustable
- Steam nozzle tip removable for easy cleaning
- Cup warming function with stainless steel insert
- Constant pump pressure of 15 bar
- 1.6 litre transparent water tank (removable)
- External water level indicator
- Collection cup with stainless steel drip grid (removable)
- 2 indicator lights
- Automatic shut-off
- Operational readiness indication
- Accessories: 2 filter holders (1 and 2 cups), coffee scoop, tamper
- 220-240 V, 50 Hz, 850 W
- WxHxD approx. 250 x 295 x 280 mm







Swiveling stainless steel steam nozzle with foaming and hot water function



Double-walled thermo jug with aroma seal - drinks remain



Art. no. 601 680 4 004 470 016 802 Art. no. 601 683 4 004 470 016 871

PU₆ PU 6

Art. no. 613 701 4 004 470 137 019



Art. no. 611 851 4 004 470 118 513

PU₂













Cold and warm foaming function

Stainless steel housing

Coffee grinder KSW 445 CB

- Electric coffee mill with beater
- Stainless steel beater blade
- Stainless steel bean container, hygienic and with aroma protection
- Transparent lid
- Capacity 40 g for 20 cups of coffee
- With 120 watt motor
- Safety circuit operation only possible with lid in place
- Safety pushbutton also for pulsed operation
- Degree of grinding can be selected by the length of operation
- Cord storage
- 220-240, 50 Hz, 120 W
- WxHxD approx. 100 x 200 x 100 mm

Coffee grinder KSW 446 CB

- Electric coffee mill with beater
- Stainless steel beater blade
- Stainless steel bean container, hygienic and with aroma protection
- Transparent lid
- Capacity 40 g for 20 cups of coffee
- With 120 watt motor
- Safety circuit operation only possible with lid in place
- Safety pushbutton also for pulsed operation
- Degree of grinding can be selected by the length of operation
- Cord storage
- 220-240 V, 50 Hz, 120 W
- WxHxD approx. 100 x 200 x 100 mm

Milk frother MS 479 CB

- Integrated heating function
- Creates foamy milk in seconds
- Also suitable for hot and cold chocolate
- Stainless steel container (700 ml)
- Insulated soft-touch coating
- Foamed milk volume: approx. 500 ml
- Simple handling due to cable-free technology, plug connection rotates through 360°
- Electronic 2-function switch
 - Froth the milk warm
 - Froth the milk cold ideal for iced coffee
 - Heat the milk
- Built-in heating element
- Automatic switch-off function
- Incl. lid with splash guard function
- Additional stirrer for hot drinks without frothing (e.g. cocoa)
- Mixing bowl and lid removable for easy cleaning
- 220-240 V, 50 Hz, 550-650 W
- WxHxD approx. 105 x 240 x 105 mm







Glass milk frother MS 376 CB

- No preheating of the milk thanks to the integrated heating function
- Creates foamy milk in seconds
- Also suitable for hot and cold chocolate
- Glass container (750 ml) with stainless steel handle
- Amount of milk foam: approx. 300 ml
- Simple handling due to cable-free technology, plug connection rotates through 360°
- Electronic 3 function switch
 - Froth the milk warm
 - Froth the milk cold ideal for iced coffee
 - Heat the milk
- Built-in heating element
- Automatic switch-off function
- Incl. lid with splash guard function
- Additional stirrer hot drinks without foaming (e.g. cacao)
- Glass container and lid removable for easy cleaning
- 220-240 V, 50 Hz, 600-650 W
- WxHxD approx. 120 x 180 x 175 mm

Milk frother MS 344 CB

- Creates foamy milk in seconds
- Soft touch housing
- Stainless steel whisk
- Easy to clean
- Battery operation: 2 x 1,5 V AA/UM 3 (batteries not included)
- WxHxD approx. 47 x 225 x 32 mm

Kettle WK 5024 CB

- Max. capacity 1.0 litre
- Simple handling due to cable-free technology – easy to pour in and out
- Safety hinged lid with one-handed operation
- Lime filter (removable)
- On/off switch (illuminated)
- Stainless steel heating element
- Automatic/manual switch-off
- 2 external water level indicators
- Rubber profile on the handle
- Incl. base station
- Evaporation/overheating protection
- 220-240 V, 50 Hz, 1850-2200 W
- WxHxD approx. 185 x 220 x 115 mm

PU 20

4 004 470 502 411



Kettle WK 5011 CB

- Max. capacity 1.7 litre
- Simple handling due to cable-free technology – easy to pour in and out
- Safety hinged lid with one-handed operation
- Lime filter (removable)
- On/off switch (illuminated)
- Stainless steel heating element
- Automatic/manual switch-off
- 2 external water level indicators
- Rubber profile on the handle
- Base station with cord storage
- Evaporation/overheating protection
- 220-240 V, 50 Hz, 1850-2200 W
- WxHxD approx. 220 x 255 x 140 mm

Kettle WK 5011 CB

- Max. capacity 1.7 litre
- Simple handling due to cable-free technology – easy to pour in and out
- Safety hinged lid with one-handed operation
- Lime filter (removable)
- On/off switch (illuminated)
- Stainless steel heating element
- Automatic/manual switch-off
- 2 external water level indicators
- Rubber profile on the handle
- Base station with cord storage
- Evaporation/overheating protection
- 220-240 V, 50 Hz, 1850-2200 W
- WxHxD approx. 220 x 255 x 140 mm

Kettle WK 157<u>6</u> CB

- Max. capacity 1.7 litre
- Simple handling due to cable-free technology – easy to pour in and out
- Safety hinged lid
- Lime filter (removable)
- On/off switch (blue illuminated)
- Stainless steel heating element
- Automatic/manual switch-off
- External water level indicator
- Base station with cord storage
- Evaporation/overheating protection
- **220–240 V, 50/60 Hz, 1850–2200 W**
- WxHxD approx. 220 x 235 x 125 mm



Can also be combined as a suitable kitchen set



Can also be combined as a suitable breakfast set

4 004 470 157 611



Art. no. 650 110 EAN 4 004 470 501 100

4 004 470 501 117

Art. no. 650 113 EAN 4 004 470 501 131 Art. no. 650 111 PU 6 PU 6 PU 6 Art. no. 650 118

EAN 4 004 470 501 186

Art. no. 650 119

EAN 4 004 470 501 193

Art. no. 650 117

4 004 470 501 179

PU 6 PU 6

PU 6

Art. no. 615 760
EAN 4 004 470 157 604
Art. no. 615 761

PU 6 PU 6







BOMANN®



BOMANN BOMAIN



Kettle WK 5012 CB

- Max. capacity 1.8 litre
- Simple handling due to cable-free technology – easy to pour in and out
- 360° connector
- Lockable safety hinged lid with one-handed operation
- Lime filter (removable)
- On/off switch (illuminated)
- Concealed stainless steel heating element
- Automatic/manual switch-off
- 2 external water level indicators
- Base station with cord storage
- Overheating protection
- 220–240 V, 50 Hz, 1850–2200 W
- WxHxD approx. 225 x 255 x 150 mm

Kettle WKS 1581 CB

- Max. capacity 1.5 litre
- Stainless steel insert
- Simple handling due to cable-free technology – easy to pour in and out
- 360° connector
- Lockable safety hinged lid with one-handed operation
- Lime filter (removable)
- On/off switch (illuminated)
- Concealed stainless steel heating element
- Automatic/manual switch-off
- 2 external water level indicators
- Base station with cord storage
- Evaporation/overheating protection
- 220-240 V, 50/60 Hz, 1850-2200 W
- WxHxD approx. 155 x 245 x 215 mm

Kettle WK 1566 CB

- Max. capacity 1.7 litre
- Simple handling due to cable-free technology – easy to pour in and out
- 360° connector
- Safety hinged lid with stainless steel insert and one-handed operation
- Lime filter (removable)
- On/off switch
- Concealed stainless steel heating element
- Automatic/manual switch-off
- 2 external water level indicators (illuminated)
- Base station with cord storage
- Overheating protection
- 220–240 V, 50 Hz, 1850–2200 W
- WxHxD approx. 220 x 235 x 160 mm



Can also be combined as a suitable breakfast set



Can also be combined as a suitable kitchen set

4 004 470 156 645



Art. no. 650 120 EAN 4 004 470 501 209 Art. no. 650 123 EAN 4 004 470 501 216

PU 6 PU 6

Art. no. 615 811
 EAN 4 004 470 158 113





PU 4 PU 4









Travel kettle WKR 1162 CB

- Ideal when traveling and on the move
- Max. capacity 0.5 litre
- Stainless steel housing
- Incl. 2 cups à 170 ml, transport / travel bag and coffee spoon
- Concealed stainless steel heating element
- Indicator light
- Automatic switch-off
- Evaporation/overheating protection
- 120/230 V, 50/60 Hz, 1000 W
- WxHxD approx. 160 x 170 x 105 mm

Kettle WKS 1361 CB

- Max. capacity 1.0 litre
- Stainless steel thermo housing
- Simple handling due to cable-free technology - easy to pour in and out
- 360° connector
- Lockable safety hinged lid
- Lime filter (removable)
- On/off switch
- Concealed stainless steel heating element
- Automatic/manual switch-off
- Water level indicator
- Base station with cord storage
- Evaporation/overheating protection
- 220-240 V, 50/60 Hz, 1850-2200 W
- WxHxD approx. 220 x 195 x 150 mm

Kettle WKS 5010 CB

- Max. capacity 1.7 litre
- Simple handling due to cable-free technology - easy to pour in and out
- 360° connector
- Lockable safety hinged lid
- Lime filter (integrated)
- On/off switch (illuminated)
- Stainless steel body
- Concealed stainless steel heating element
- Automatic/manual switch-off
- Water level indicator
- Cord storage
- Evaporation/overheating protection
- 220-240 V, 50 Hz, 2000-2400 W
- WxHxD approx. 230 x 250 x 145 mm





Art. no. 611 621

4 004 470 116 212



Incl. 2 cups à 170 m



PU₆

Art. no. 650 100 4 004 470 501 001

PU₆

Art. no. 650 103 4 004 470 501 032

PU₆ Art. no. 650 101 4 004 470 501 018 PU₆





PU 6





Art. no. 613 611





Kettle WKS 1356 CB

- Max. capacity 1.7 litre
- Simple handling due to cable-free technology - easy to pour in and out
- 360° connector
- Lockable safety hinged lid
- Lime filter (removable and washable)
- On/off switch
- Indicator light (blue illuminated)
- Stainless steel thermo housing
- Concealed stainless steel heating element
- Automatic/manual switch-off
- 2 external water level indicators
- Base station with cord storage (stainless steel sheathed)
- Evaporation/overheating protection
- 220-240 V, 50 Hz, 1850-2200 W
- WxHxD approx. 220 x 250 x 145 mm

Water kettle WKS 5031 CB

- Max. capacity 1.8 litre
- Simple handling due to cable-free technology - easy to pour in and out
- 360° connector
- Lime filter (removable, washable)
- On/off switch (illuminated)
- Concealed stainless steel heating element
- Stainless steel water jug
- Automatic/manual switch-off
- External water level indicator
- Base station with cord storage
- Evaporation/overheating protection
- 220-240 V, 50 Hz, 1850-2200 W
- WxHxD approx. 245 x 295 x 225 mm

Water kettle WK 5025 CB

- Max. capacity 1.8 litre
- Simple handling due to cable-free technology - easy to pour in and out
- 360° connector
- Lime filter (removable, washable)
- On/off switch
- Concealed stainless steel heating
- Stainless steel water jug
- Automatic/manual switch-off
- External water level indicator
- Base station with cord storage
- Evaporation/overheating protection
- 220-240 V, 50 Hz, 1850-2200 W
- WxHxD approx. 200 x 285 x 230 mm



External water level



External water level



4 004 470 135 619

PU₆

Art. no. 650 316 EAN 4 004 470 503 166 Art. no. 650 311 4 004 470 503 111

PU₄ PU 4

Art. no. 650 251 4 004 470 502 510







WK 5023 G CB

- Max. capacity 1.7 litre
- Glass/stainless steel housing
- Water container made of heat resistant safety glass
- Simple handling due to cable-free technology – easy to pour in and out
- 360° connector
- On/off switch
- Concealed stainless steel heating element
- Automatic/manual switch-off
- External water level indicator
- Base station with cord storage (stainless steel sheathed)
- Evaporation/overheating protection
- **220–240 V, 50 Hz, 1850–2200 W**
- WxHxD approx. 220 x 240 x 150 mm

Electric glass kettle WKS 5032 G CB

- Max. capacity 1.5 litre
- Glass/stainless steel housing
- Lockable stainless steel lid with single-handed operation
- Water container made of heatresistant safety glass (blue illuminated)
- Simple handling due to cable-free technology - easy to pour in and out
- 360° connector
- On/off switch
- Concealed stainless steel heating element
- Automatic/manual switch-off
- External water level indicator
- Base station with cord storage (stainless steel sheathed)
- Evaporation/overheating protection
- 220-240 V, 50/60 Hz, 1850-2200 W
- WxHxD approx. 220 x 240 x 130 mm

Automatic toaster TA 246 CB

- Compact 2-slice toaster
- Cool touch housing
- Bun warmer (integrated)
- Defrost/reheat/quick-stop function
- Continuously adjustable thermostat
- 2 indicator lights
- Automatic/manual switch-off
- Crumb drawer
- Base station with cord storage
- 220-240 V, 50/60 Hz, 600-700 W
- WxHxD approx. 285 x 240 x 165 mm



heat-resistant safety glass (blue illuminated)



Art. no. 650 321 4 004 470 503 210





PU₆ PU₆









- Compact 2-slice toaster
- Cool touch housing ■ Bun warmer (removable)

TA 1577 CB

- Defrost/reheat/quick-stop function
- Continuously adjustable browning
- 3 indicator lights (blue illuminated)
- Automatic/manual switch-off
- Crumb drawer
- Cord storage
- 220-240 V, 50/60 Hz, 730-870 W
- WxHxD approx. 260 x 170 x 145 mm

Automatic toaster TA 1582 CB

- 2-slice toaster
- Stainless steel insert
- Cool touch housing
- Bun warmer (integrated)
- Defrost/reheat/quick-stop function
- Continuously adjustable thermostat
- 3 indicator lights (blue illuminated)
- Centring function
- Automatic/manual switch-off
- Crumb drawer
- Cord storage
- 220-240 V, 50/60 Hz, 720-850 W
- WxHxD approx. 300 x 175 x 170 mm

Automatic toaster TA 1567 CB

- 2-slice toaster
- Stainless steel insert
- Cool touch housing
- Bun warmer (removable)
- Defrost/reheat/quick-stop function
- Continuously adjustable thermostat
- 3 indicator lights
- Centring function
- Automatic/manual switch-off
- Crumb drawer
- Cord storage
- 220-240 V, 50 Hz, 680-800 W
- WxHxD approx. 285 x 185 x 170 mm



Can also be combined as a suitable breakfast set



Can also be combined as a suitable breakfast set



Can also be combined as a kitchen breakfast set

PU4

PU 4



Art. no. 615 770 EAN 4 004 470 157 703 Art. no. 615 771 4 004 470 157 710

PU₆ PU 6

Art. no. 615 821 4 004 470 158 212

(€ €











Automatic toaster TA 1371 CB

- 2-slice toaster
- Stainless steel housing
- Bun warmer (removable)
- Defrost/reheat/quick-stop function (blue illuminated)
- Continuously adjustable thermostat
- Centring function
- Automatic/manual switch-off
- Crumb drawer
- Cord storage
- 220-240 V, 50/60 Hz, 750-850 W
- WxHxD approx. 270 x 180 x 150 mm

Automatic toaster TA 245 CB

- 4-slice long-slot toaster
- Heat-insulated cool touch housing
- Bun warmer (removable)
- Defrost/reheat/quick-stop function
- Continuously adjustable browning
- 3 LED indicator lights
- Automatic switch-off
- Crumb drawer
- Cord storage
- 220-240 V, 50/60 Hz, 1200-1400 W
- WxHxD approx. 375 x 175 x 165 mm



Defrost/reheat/ quick-stop function (blue illuminated)

BOMANN®



Waffle maker WA 5018 CB

- Large baking plates: approx. Ø 18 cm (non-stick coated)
- Heat insulated handle
- Continuously adjustable thermostat
- 2 indicator lights for power and heating (baking lights)
- High stability due to rubberized feet
- Overheating protection
- 220-240 V, 50 Hz, 1200 W
- WxHxD approx. 205 x 115 x 250 mm

Waffle maker WA 1365 CB

- Stainless steel insert
- Large baking plates: approx. Ø 18 cm (non-stick coated)
- Heat insulated handle
- Continuously adjustable thermostat
- 2 indicator lights for power and heating (baking lights)
- Overheating protection
- 220–240 V, 50/60 Hz, 1000 W
- WxHxD approx. 200 x 100 x 260 mm



Stainless steel insert



Art. no. 650 180 EAN 4 004 470 616 798 Art. no. 650 181 4 004 470 501 810

PU 6











Waffle maker WA 5030 CB

28

- Stainless steel insert
- 2 large baking plates (non-stick coated)
- 2 waffles for each baking procedure
- Heat insulated handle
- Continuously adjustable thermostat
- 2 indicator lights for power and heating (baking lights)
- High stability due to rubberized feet
- Overheating protection
- Cord storage
- 220–240 V, 50 Hz, 1200 W
- WxHxD approx. 350 x 105 x 230 mm

Ice cream cone maker HA 5017 CB

- Large baking plate: approx. Ø 18 cm (non-stick coated)
- Heat insulated handle
- Continuously adjustable thermostat
- 2 indicator lights for power and heating (baking lights)
- High stability due to rubberized feet
- Incl. squirrel cone
- Overheating protection
- 220-240 V, 50 Hz, 1200 W
- WxHxD approx. 205 x 115 x 250 mm

Crêpe maker CM 2221 CB

- Large baking plate: approx. Ø 29 cm (non-stick coated)
- Paper-thin crêpes, quickly and easily prepared
- Heat-insulated plastic base
- Continuously adjustable thermostat
- 2 indicator lights for power and heating (baking lights)
- Base station with cord storage
- Incl. batter distributor
- 220-240 V, 50/60 Hz, 900 W
- WxHxD approx. 325 x 80 x 370 mm



Stainless steel insert







Art. no. 650 301

PU 4

Art. no. 650 171 4 004 470 616 835



Art. no. 622 211 4 004 470 222 111







Muffin maker MM 5020 CB

- For baking up to 7 muffins
- Muffin diameter approx. 4.5 cm
- Baking surfaces non-stick coated
- Heat insulated handle
- 2 indicator lights for power and heating (baking lights)
- High stability due to rubberized feet
- Overheating protection
- 220-240 V, 50/60 Hz, 900 W
- WxHxD approx. 225 x 115 x 225 mm

Sandwich toaster ST 5016 CB

- Triangular sandwich plates
- Non-stick coating
- Heat insulated handle
- Automatic temperature controller
- 2 indicator lights for power and heating (baking lights)
- Locking system
- Safety shutdown
- Overheating protection
- 220-240 V, 50/60 Hz, 750 W
- WxHxD approx. 230 x 80 x 230 mm

Sandwich toaster ST 1372 CB

- Stainless steel insert
- Triangular sandwich plates
- Non-stick coating
- Heat insulated handle
- Automatic temperature control
- 2 indicator lights for power and heating (baking lights)
- High stability due to rubberized feet
- Locking system
- Overheating protection
- 220-240 V, 50/60 Hz, 750 W
- WxHxD approx. 235 x 95 x 235 mm



Stainless steel insert



4 004 470 616 859

PU 6

Art. no. 650 160 EAN 4 004 470 501 605 Art. no. 650 163 4 004 470 501 636

PU 6 PU 6

Art. no. 613 721 4 004 470 637 359

PU₆



- 4-slice sandwich toaster
- Stainless steel insert
- Triangular sandwich plates
- Non-stick coating
- Heat insulated handle
- Automatic temperature control
- 2 indicator lights for power and heating (baking lights)
- High stability due to rubberized feet
- Locking system
- Overheating protection and overtemperature protection
- 220-240 V, 50/60 Hz, 1200 W
- WxHxD approx. 270 x 105 x 325 mm

Multi grill ST/WA 1364 CB

- Sandwich toaster, waffle maker and contact grill
- Versatile use by three different removable plates (sandwich/waffle/ grill plates), e.g. for Belgian waffles and tasty sandwich variations, as well as for fast two-sided contact grilling
- Stainless steel insert
- Baking plates non-stick coated and changeable
- Heat insulated handle
- 2 indicator lights for power and heating (baking lights)
- High stability due to rubberized feet
- Locking system
- Overheating protection
- 230 V, 50/60 Hz, 650 W
- WxHxD approx. 230 x 100 x 225 mm

Multi grill MG 2251 CB

- Multi grill for double-sided, fat-free grilling
- 700 watts
- Stainless steel housing
- Short cooking times
- Non-stick grill plates with extra deep grooves for strong grill pattern
- Heat insulated handle
- Indicator light
- Grilling surfaces: 23 x 14.5 cm
- Cord storage
- Versatile, can be used for e.g. panini, steaks, fish or vegetables
- 220-240 V, 50/60 Hz, 700W
- WxHxD approx. 270 x 95 x 230 mm



Stainless steel insert



Stainless steel insert







Sandwich plates, waffle plates, grill plates



Stainless steel housing



(€ €

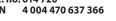
Art. no. 613 641 4 004 470 616 781

PU 4

Art. no. 622 511 4 004 470 225 112



PU₆





(€ €







Ice cube maker **EWB 1027 CB**

■ Compact ice cube maker without complicated installation for producing ice cubes quickly and simply at the press of a button

- Ideal for home use, in offices, when camping or for small bars
- No water pipe required, simply fill water into the tank (2.2-l-water tank)
- Approx. 10–15 kg of ice cubes in 24 hours (approx. 90 g in 10 min corresponding to 9 ice cubes)
- LED display and acoustic signal when the ice cube container is full or the water tank is empty
- Energy-saving mode automatic switch-off at the end of the program
- On/off switch
- 3 indicator lights (ice full, empty water, operation)
- Visual check through viewing window in the lid
- Low-noise
- 220-240 V, 50/60 Hz, 95 W (Cooling), 165 W (spending ice cubes)
- WxHxD approx. 245 x 330 x 370 mm





LED displays For approx. 10-15 kg ice cubes

Soft ice cream maker **ICM 387 CB**

- Soft ice cream maker with discharge valve for preparation of soft ice cream, ice cream, frozen yogurt, and sorbet
- Transparent lid with refill opening
- With portioner ice dispensed directly from the machine
- On/off switch
- Incl. recipe suggestions
- For up to 1000 ml ice cream
- Double-walled ice cream maker with cold storage, removable for easy cleaning (H: 14 cm; Ø 17 cm)
- Stirring element with powerful, quiet motor
- High stability due to rubberized feet
- 220-240 V, 50 Hz, 18 W
- WxHxD approx. 220 x 440 x 225 mm

Yogurt maker JM 1025 CB

- Easy preparation of up to 1.1 litres of yoghurt
- 7 practical portion jars with screw cap (capacity: 160 ml)
- On/off switch (illuminated)
- Transparent lid
- Additional jars in a set of 6 also available as an optional EG JM 3344, Product number: 251 125
- 220-240 V, 50 Hz, 15 W
- WxHxD approx. 240 x 150 x 265 mm

Suitable replacement jar: EG JM 3344

Art. no.: 251 125 EAN: 4 006 160 511 253 EAN:





Soft ice cream maker with discharge valve







Art. no. 603 870 4 004 470 038 705



















Egg boiler 32 EK 5022 CB

- Preparation of up to 6 eggs
- Heating dish (non-stick coated)
- On/off switch (illuminated)
- Acoustic signal (buzzer)
- Removable egg holder
- Incl. measuring beaker with egg pricker
- 230 V, 50 Hz, 400 W
- WxHxD approx. 220 x 130 x 135 mm

Electric pepper/salt mill **PSM 437 N CB**

- High-quality precision ceramic grinder
- Stainless steel housing
- Adjustable ceramic grinder (from coarse to fine)
- Consistent grinding quality
- Simple refilling
- Single-handed operating
- Incl. light for optimum dosing of the condiment
- Battery-operated
- Battery operation: 4x1,5 V AA/Mignon/LR/AM3 (batteries not included)
- WxHxD approx. 45 x 220 x 45 mm

Metal food slicer MA 451 CB

- Big stainless steel blade (Ø 190 mm), rustproof
- Universal serrated blade
- Motor housing: aluminium die cast
- On/off switch
- Metal guiding rail
- Metallic guiding board
- Food grip with finger protection
- Continuously adjustable cutting size (0-15 mm)
- Tilted supporting table with stainless steel insert, tiltable for easy cleaning
- High stability due to suction feet
- 220-240 V, 50/60 Hz, 150 W
- WxHxD approx. 365 x 235 x 265 mm





Art. no. 650 220 4 004 470 616 866 Art. no. 650 223

Art. no. 650 228

4 004 470 502 237

4 004 470 502 282

PU₆

PU₆ PU 6

 ϵ





(€ €

Art. no. 604 510 4 004 470 045 109







Hand blender SM 354 CB

- Stainless steel cutting blade
- On/off switch (countersunk)
- Incl. transparent mixing vessel (500 ml)
- Hanging loop
- Wall holder plus attachment materials
- 220-240 V, 50 Hz, 180 W
- WxHxD approx. 80 x 330 x 80 mm

Hand blender SM 384 CB

- Stainless steel cutting blade (rustproof)
- On/off switch (countersunk)
- Powerful 180 watt motor
- Incl. transparent mixing vessel (500 ml)
- Hanging loop
- 220-240 V, 50 Hz, 180 W
- WxHxD approx. 80 x 330 x 80 mm

Hand blender SM 401 CB

- Soft touch housing
- Stainless steel insert
- 2-level pushbutton switch
- Powerful 600 watt motor
- Stainless steel cutting blade
- Removable stainless steel hand
- Ergonomically shaped handle
- Hanging loop
- 220-240 V, 50/60 Hz, 600 W
- WxHxD approx. 65 x 370 x 65 mm



Incl. transparent mixing vessel (500 ml)

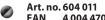


Can also be combined as a suitable kitchen set



Art. no. 603 842 EAN 4 004 470 038 422 Art. no. 603 846

EAN 4 004 470 038 460 Art. no. 603 848 4 004 470 038 484



4 004 470 040 111 PU₆



Art. no. 603 540

4 004 470 035 407







PU8

PU8



34



- Hand blender set stainless steel hand blender, multiple chopper and whisk in one
- Working container with scale (0,5 litre)
- Powerful 200 watt motor
- 2 speeds
- Removable metal whisk
- Ergonomically shaped rubberised handle for easier
- Holder for metal whisk and stainless steel hand blender
- Incl. mixing vessel with scale (0.7 litre)
- Hanging loop
- 220-240 V, 50/60 Hz, 200 W
- WxHxD approx. 160 x 370 x 150 mm



Hand blender set SMS 374 CB

- Hand blender set (hand blender, whisk, ice-crusher, food processor)
- 7 functional options
- Stainless steel housing
- Powerful 750 watt motor
- Incl. ice-crush function
- Variable speed regulation, illuminated in blue
- Incl. turbo setting for heavy applications
- Soft-touch press-button
- Ergonomically shaped, rubberized handle for easier handling
- Stainless steel mixing rod and metal whisk, detachable
- Work container with scale and refill opening (1.25 litre capacity)
- High-grade, interchangeable attachments from stainless steel for chopping and grating
- Attachments: grating, cutting and potato-grating insert, chopper, transparent mixing container with scale (0.6 litre)
- Quick and easy assembly of the accessories
- 220-240 V, 50/60 Hz, 750 W
- WxHxD approx. 70 x 390 x 70 mm











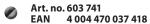


Incl. whisk



Art. no. 603 491 4 004 470 034 912

PU₆















Multi chopper & ice-crusher

Multi express ME 467 CB

- Electrical shredding unit "Multi Express"
- Large and changeable high-quality drum attachments made of stainless steel, for quick and easy cutting or grating
- Easy handling
- 5 functions:
 - cutting (fine/coarse) of, for example, onions, cucumbers
 - grating (fine/coarse) of, for example, carrots, radishes
 - shredding for example of parmesan, nuts, potatoes
- Powerful 150 W motor
- Large refill opening (ca. Ø 60 mm)
- Wide discharge opening (ca. Ø 80 mm)
- Accessories: 2 cutting attachments (fine/coarse), 2 grating attachments (fine/coarse), 1 shredding attachment
- 220-240 V, 50/60 Hz, 150 W
- WxHxD approx. 150 x 275 x 230 mm

Multi chopper MZ 449 CB

- Mixing bowl (1 litre capacity)
- Removable chopping blade (rustproof)
- Incl. ice-crusher function
- Safe base
- Easy to clean
- 220-240 V, 50/60 Hz, 250 W
- WxHxD approx. 175 x 220 x 175 mm







Fine grating e.g. potatoes





e.g. carrots

Shredding e.g. parmesan

















36

Multi chopper & ice-crusher



Multi chopper & ice-crusher

Multi chopper MZ 449 CB

- Mixing bowl (1 litre capacity)
- Removable chopping blade (rustproof)
- Incl. ice-crusher function
- Safe base
- Easy to clean
- 220–240 V, 50/60 Hz, 250 W
- WxHxD approx. 175 x 220 x 175 mm

Multi chopper MZ 450 CB

- Mixing bowl made of glass (1.2 litre capacity)
- Removable chopping blade (stainless steel, rustproof)
- 2-level pulse switching
- Incl. ice-crusher function
- Safe base
- Easy to clean
- 220-240 V, 50/60 Hz, 300 W
- WxHxD approx. 175 x 265 x 175 mm



Can also be combined as a suitable kitchen set

Art. no. 604 492
EAN 4 004 470 044 928 PU 6
Art. no. 604 496
EAN 4 004 470 044 966 PU 6
Art. no. 604 498
EAN 4 004 470 044 980 PU 6



Art. no. 604 500 EAN 4 004 470 045 000





BOMANN®

37









Multi chopper & ice-crusher



Multi chopper & ice-crusher

Multi chopper MZ 464 CB

- Large mixing bowl made of glass (1.5 litres capacity)
- 2 removable chopping blades (stainless steel, rustproof)
- 2-level pulse switching
- Incl. ice-crusher function
- Mixing bowl suitable for microwave oven
- Stainless steel insert
- Safe base
- Easy to clean
- 220-240 V, 50/60 Hz, 300 W
- WxHxD approx. 175 x 280 x 175 mm

Multi chopper MZ 1568 CB

- Mixing bowl made of glass (1.2 litre capacity)
- 2 removable chopping blades (stainless steel, rustproof)
- Incl. ice-crusher function
- Stainless steel insert
- Safe base
- Easy to clean
- 220-240 V, 50 Hz, 300 W
- WxHxD approx. 175 x 280 x 175 mm

Hand mixer HM 350 CB

- Powerful 250 watt motor
- 5 speed level
- Eject button
- Stainless steel dough hooks and beaters
- All accessories are dishwasher-safe
- 230 V, 50 Hz, 250 W
- WxHxD approx. 180 x 280 x 90 mm



Stainless steel insert



Can also be combined as a suitable kitchen set

Art. no. 604 641

4 004 470 046 410

PU 6

Art. no. 615 681 EAN 4 004 470 156 812 Art. no. 615 684 EAN 4 004 470 156 843

PU 6

Art. no. 603 500 EAN 4 004 470 035 001









Hand mixer HM 350 CB

- Powerful 250 watt motor
- 5 speed level
- Eject button
- Stainless steel dough hooks and beaters
- All accessories are dishwasher-safe
- 230 V, 50 Hz, 250 W
- WxHxD approx. 180 x 280 x 90 mm

Hand mixer CB 334

- Powerful 200 watt motor
- 5 speed level
- Turbo switch
- Eject button
- Kneading hooks and beaters (chromium-plated)
- All accessories are dishwasher-safe
- **230 V, 50/60 Hz, 200 W**
- WxHxD approx. 200 x 260 x 80 mm



Can also be combined as a suitable kitchen set

Art. no. 603 502
EAN 4 004 470 035 025
PU 6
Art. no. 603 506
EAN 4 004 470 035 063
PU 6
Art. no. 603 508
EAN 4 004 470 035 087
PU 6

O Ar

Art. no. 603 340 EAN 4 004 470 033 403











Hand mixer set HM 381 CB

- Powerful 300 watt motor
- 5 speed level
- Turbo setting
- Eject button
- Stainless steel dough hooks and beaters (21 cm) (dishwasher-safe)
- 220-240 V, 50/60 Hz, 300 W
- WxHxD approx. 90 x 145 x 200 mm

Hand mixer set CB 336

- Powerful 250 watt motor
- 5 speed level
- Turbo setting
- High-speed blender attachment
- With fine steel knife, stainless steel beaters and dough hooks
- Large mixing bowl with automatic drive
- All accessories dishwasher-safe
- **230 V, 50/60 Hz, 250 W**
- WxHxD approx. 300 x 350 x 200 mm



Incl. quick blender



Incl. quick blender





Kneading machine KM 1393 CB

- High-performance kneading machine with powerful 1000 watt
- 8 speed level (0-1-2-3-4-5-6 + pulse function)
- 5 litre fine steel dish for max. 2.5–3 kg dough preparation
- Aluminium die-cast stirring hook also enables the uniform mixing of sizeable quantities of dough
- Aluminium die-cast dough hook for heavy doughs, e.g. yeast or bread dough
- Stainless steel whisk for light sponge cake and fluffy egg whites
- Special robust gear mechanism
- Constant power through load-dependent, electronic speed control
- 35° swivelling multifunction arm
- Unlocking mechanism for multifunction arm
- Safety circuit
- Transparent splash protection lid with refill opening (removable)
- Particularly easy to operate and clean
- High stability due to suction feet
- Quick-action chuck for holding the tools
- 220–240 V, 50/60 Hz, 1000 W
- WxHxD approx. 356 x 309 x 275 mm









4.7 litre glass dish

- High-performance kneading machine with 800 watt
- 8 speed level (0-1-2-3-4-5-6 + pulse function)
- 4.7 litre glass dish for max. 2.5–3 kg dough preparation
- Aluminium die-cast stirring hook also enables the uniform mixing of sizeable quantities of dough
- Aluminium die-cast dough hook for heavy doughs, e.g. yeast or bread dough
- Stainless steel whisk for light sponge cake and fluffy egg whites
- Special robust gear mechanism
- Constant power through load-dependent, electronic speed control
- 35° swivelling multifunction arm
- Unlocking mechanism for multifunction arm
- Safety circuit
- Transparent splash protection lid with refill opening (removable)
- Particularly easy to operate and clean
- High stability due to suction feet
- Quick-action chuck for holding the tools
- 220-240 V, 50/60 Hz, 800 W
- WxHxD approx. 364 x 312 x 284 mm







Art. no. 613 931 4 004 470 139 310 Art. no. 613 936 4 004 470 139 365

PU₁ PU₁







Kneading machine KM 305 CB

- Powerful kneading machine with extra-powerful 1200 watt max.
- 5 speed level (0-1-2-3-4)
- 5 LED indicator lights (blue illuminated)
- 5.6 litre fine steel dish for max. 2.5 kg mixture preparation
- Stainless steel bowl (rustproof)
- Aluminium die-cast stirring hook also enables the uniform mixing of sizeable quantities of dough
- Aluminium die-cast dough hook for heavy doughs, e.g. yeast or bread dough
- Whisk made of stainless steel
- Special robust gear mechanism
- Electronic speed control
- 35° swivelling multifunction arm
- Unlocking mechanism for multifunction arm
- Safety circuit (can only be operated with the lid in position or with cover)
- Transparent splash protection lid
- Particularly easy to operate and clean
- High stability due to suction feet
- 220–240 V, 50 Hz, 1200 W max.
- WxHxD approx. 390 x 350 x 280 mm



Electronic circuit













4 004 470 030 594



Art. no. 603 054 4 004 470 030 549



Art. no. 603 056 4 004 470 030 563

Kneading machine KM 398 CB

- High-performance kneading machine with extra-powerful 1200 watt
- 8 speed level (0-1-2-3-4-5-6 + pulse function)
- 6.3 litre fine steel dish for max. 3–4 kg mixture preparation
- Aluminium die-cast stirring hook (non-stick coated) also enables the uniform mixing of sizeable quantities of dough
- Aluminium die-cast dough hook (non-stick coated) for heavy doughs, e.g. yeast or bread dough
- Stainless steel whisk for light sponge cake and fluffy egg whites
- Special robust gear mechanism
- 35° swivelling multifunction arm with unlocking mechanism
- Safety circuit
- Transparent splash protection lid with refill opening (removable)
- Particularly easy to operate and clean
- High stability due to suction feet
- Quick-action chuck for holding the tools
- 220–240 V, 50 Hz, 1200 W
- WxHxD approx. 402 x 326 x 212 mm









PU 1



- High-performance kneading machine with extra-powerful 1200 watt
- 8 speed level (0/1/2/3/4/5/6 + pulse function)
- 6.3 litre stainless steel dish for max. 3–3.5 kg dough preparation
- Glass mixing container with scale and refill opening (1.5 litre capacity)
- Aluminium die-cast stirring hook also enables the uniform mixing of sizeable quantities of dough
- Aluminium die-cast dough hook for heavy doughs, e.g. yeast or bread dough
- Stainless steel whisk for light sponge cake and fluffy egg whites
- Special robust gear mechanism
- 35° swivelling multifunction arm with unlocking mechanism
- Safety circuit
- Transparent splash protection lid with refill opening (removable)
- Particularly easy to operate and clean
- High stability due to suction feet
- Quick-action chuck for holding the tools
- 220-240 V, 50 Hz, 1200 W
- WxHxD approx. 428 x 556 x 235 mm













- High-performance kneading machine with powerful 1000 watt
- 8 speed level (0/1/2/3/4/5/6 + pulse function)
- 5 litre fine steel dish for max. 2.5–3 kg dough preparation
- Glass mixing container with scale and refill opening (1.5 litre capacity)
- Aluminium die-cast stirring hook also enables the uniform mixing of sizeable quantities of dough
- Aluminium die-cast dough hook for heavy doughs, e.g. yeast or bread dough
- Stainless steel whisk for light sponge cake and fluffy egg whites
- Special robust gear mechanism
- 35° swivelling multifunction arm with unlocking mechanism
- Transparent splash protection lid with refill opening (removable)
- Safety circuit
- Particularly easy to operate and clean
- High stability due to suction feet
- Quick-action chuck for holding the tools

■ Metal tube, metal cutter, 3 steel mincing disks, stainless steel cutter, sausage filler accessory, biscuit attachment, metal refill tray, attachment for oriental dumplings

Pasta function

- Make pasta yourself with 4 different attachments, e.g. spaghetti, penne, macaroni, tagliatelle
- 220-240 V, 50/60 Hz, 1000 W
- WxHxD approx. 426 x 563 x 230 mm













Accessories: 4 different pasta attachments, metall cutter, metal tube, 3 stainless steel mincing disks. biscuit attachment, sausage filler accessory, kebbe attachment for oriental cuisine







Glass mixing container with scale and refill opening





















- Powerful food processor with 600 watt
- 4 speed level (0-1-2 + pulse function)
- Mixing vessel with scale and refill opening (1.5 litre capacity)
- Working container with scale and refill opening (1.5 litre capacity)
- Cover for the refill opening can also be used as a measuring beaker (3 cl)
- High-grade, interchangeable attachments from stainless steel for chopping and cutting
- Safety circuit
- Accessories (7in1): Mixing vessel with scale and refill opening (1.5 litre capacity), 1x cutting insert, 1x grating insert, 1x chipping/julienne disc, mixing blade, chopping blade, citrus juicer application, measuring cup (3 cl)
- High stability due to suction feet
- 220-240 V, 50/60 Hz, 600 W
- WxHxD approx. 267 x 385 x 205 mm



- Stainless steel housing
- 4 speed level (0-1-2 + pulse function)
- Mixing vessel with scale and refill opening (1.5 litre capacity)
- Working container with scale and refill opening (1.0 litre capacity)
- Cover for the refill opening can also be used as a measuring beaker (3 cl)
- High-grade, interchangeable attachments from stainless steel for cutting and grating
- Safety circuit
- Accessories (5in1): Mixing vessel with scale and refill opening (1.5 litre capacity), stainless steel cutting/grating insert, mixing blade, chopping blade, measuring cup (3 cl)
- High stability due to suction feet
- **220–240 V, 50 Hz, 500 W**
- WxHxD approx. 190 x 370 x 190 mm



Accessories: 1x cutting insert, 1x grating insert, 1x chipping/julienne disc, mixing blade, chopping blade, citrus juicer application



Incl. mixing vessel with scale and refill opening (1.5 litre capacity)



Accessories: 1x stainless steel cutting/grating insert, mixing blade, chopping blade



Incl. mixing vessel with scale and refill opening (1.5 litre capacity)





4 004 470 139 013















Mincer FW 447 CB

46

- Chrome-plated front plate
- Metal neck
- Metal feed tray
- Metal feed screw
- 3 stainless steel discs (7/5/3 mm)
- Stainless steel knife
- Reverse function
- Cookie maker attachment
- Sausage filler accessory
- Kebbe attachment oriental cuisine
- On/off switch
- High stability due to suction feet
- 220–240 V, 50/60 Hz, 1200 W max.
- WxHxD approx. 330 x 355 x 170 mm

ETESTMAGAZIN. URTEIL	
Bomann FW 447 CB	
GUT	82,5 %
lm Test: 13 Fleischwölfe Testurteile: 1x sehr gut, 12x gut www.etm-testmagazin.de	Heft 11/2015





Integrated storage

Incl. 3 stainless steel discs, cookie maker attachcompartment for accessories ment, kebbe attachment, sausage filler accessory

Universal mixer **UM 378 CB**

- Universal mixer for pureeing, beating, chopping, shaking and mixing
- Ideal for preparing fruit and fitness drinks, milk shakes, cocktails, soups, salsa sauces, baby food
- Ideal for kitchen and bar
- Ice crush function
- Powerful max. 500 watt motor
- 5 speed level (0-1-2-3-4 + pulse/turbo function)
- Removable mixing bowl (1.5 litre capacity)
- Lid with refill opening
- Cover for the refill opening can also be used as a measuring beaker (2 cl)
- Stainless steel blade (rustproof)
- Safety circuit operation only possible with vessel in place
- High stability due to rubberized feet
- 220–240 V, 50/60 Hz, 500 W max.
- WxHxD approx. 160 x 400 x 160 mm







BOMANN[®]



Universal mixer **UM 1569 CB**

- Universal mixer for pureeing, beating, chopping, shaking and mixing
- Ideal for preparing fruit and fitness drinks, milk shakes, cocktails, soups, salsa sauces, baby food
- Ideal for kitchen and bar
- Stainless steel front
- Ice crush function
- Powerful 600 watt motor
- 4 level switch (0-1-2 + pulse/turbo function)
- Removable mixing bowl made of solid glass with scale (1.5 litre capacity)
- Lid with refill opening
- Cover for the refill opening can also be used as a measuring beaker (5 cl)
- 4-fold stainless steel blade (rustproof)
- Safety circuit operation only possible with vessel in place
- Knife block removable for cleaning
- High stability due to rubberized feet
- 220-240 V, 50/60 Hz, 600 W
- WxHxD approx. 185 x 410 x 200 mm



Can also be combined as a suitable kitchen set

Universal mixer UM 1354 CB

- Stainless steel universal mixer for pureeing, beating, chopping up, shaking and mixing
- Ideal for preparing fruit and fitness drinks, milk shakes, cocktails, soups, salsa sauces, baby food
- Ideal for kitchen and bar
- Stainless steel housing
- Ice crush function
- Powerful max. 650 watt motor
- 4 speed level (0-1-2 + pulse function)
- Rotary switch (blue illuminated)
- Removable mixing vessel made of solid glass with 1.5 litre capacity (with scale)
- Lid with refill opening
- Cover for the refill opening can also be used as a measuring beaker (2 cl)
- 6-fold stainless steel blade (rustproof)
- Safety circuit operation only possible with vessel in place
- All accessories are dishwasher-resistant
- Knife block removable for cleaning
- High stability due to rubberized feet
- Cable storage compartment in the base section
- 220-240 V, 50/60 Hz, 650 W max.
- WxHxD approx. 200 x 410 x 185 mm

Art. no. 615 691

EAN 4 004 470 156 911

PU₄

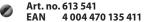
Art. no. 615 694

4 004 470 156 942

PU 4













47





- Stainless steel universal mixer for pureeing, beating, chopping up, shaking and mixing
- Ideal for preparing fruit and fitness drinks, milk shakes, cocktails, soups, salsa sauces, baby food
- Ideal for kitchen and bar
- Stainless steel housing
- Ice crush function
- Powerful 650 watt motor
- 4 speed level (0-1-2-3-4 + pulse function)
- Removable mixing vessel made of solid glass with 1.5 litre capacity (with scale)
- Lid with refill opening
- Cover for the refill opening can also be used as a measuring beaker (6.5 cl)
- 4-fold stainless steel blade with "piranha" cut for easy mixing (rustproof)
- Safety circuit –operation only possible with vessel in place
- High stability due to rubberized feet
- 220-240 V, 50/60 Hz, 650 W
- WxHxD approx. 177 x 400 x 175 mm

Smoothie maker SM 386 CB

- Universal mixer for pureeing, beating, chopping up, shaking and mixing, consisting of base, mixing cup and lid with drinking aperture
- "Mix & Go" Mix your favorite shake in a few minutes. With the practical drinking aperture, you can take your freshly prepared shake with you to work, school or sports
- Ideal for preparing fruit and fitness drinks, milk shakes, cocktails, soups, salsa sauces, baby food
- Incl. recipe suggestions
- Incl. lid with drinking aperture
- Ideal for kitchen, bar and on the road
- Powerful motor, 250 W
- 1 speed (pulse function)
- Detachable mixing container (600 ml)
- Stainless steel blade (rustproof)
- Safety circuit operation only possible with vessel in place
- All accessories dishwasher safe
- High stability due to rubberized suction pads
- 220-240 V, 50 Hz, 250 W
- WxHxD approx. 130 x 370 x 125 mm

Replacement bottle for Smoothie maker



Art. no. 264 559

4 006 160 645 590 EAN

4 004 470 038 620

PU 6

PU₆

PU 6

Art. no. 613 741

4 004 470 137 415

PU 4







Art. no. 603 862

Art. no. 603 866

EAN



BOMANN®





Citrus fruit squeezer ZP 1092 CB

- Removable bowl with aroma protective cover (1.2 litre)
- 2 press cones
- Automatic start/stop function by pressing juicer cone
- Automatic clockwise/anticlockwise operation for optimal juice extraction
- Practical cable tidy
- 230 V, 50 Hz, 40 W
- WxHxD approx. 180 x 230 x 180 mm

Automatic juicer AE 1028 CB

- Powerful 400 watt max.
- Fresh fruit and vegetable juices quickly prepared. Rich in vital substances for well-being, fitness and health
- 30% more juice and vitamins
- Removable pulp container
- Removable juice container
- On/off switch
- Lock with safety switch
- Stainless steel micro-strainer for finest juices
- Can be completely taken apart for rapid and unproblematic cleaning
- Safe stand
- 220-240 V, 50 Hz, 350-400 W max.
- WxHxD approx. 235 x 330 x 210 mm

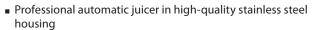






Stainless steel

Professional automatic juicer AE 1917 CB



- Fresh fruit and vegetable juices quickly prepared.
 Rich in vital substances for well-being, fitness and health
- 30 % more juice and vitamins
- Extra large filler spout (75 mm Ø)
- Extracts the juice from apples, carrots and other fruits within seconds without having to chop them
- Powerful 1000 watt motor max.
- 3 speed levels (0-1-2) for different fruit hardness
- High volume pulp container (approx. 2.0 litre capacity)
- Open stainless steel juice spout
- Drip-stop no splashes and no wiping
- Lock with safety switch
- Stainless steel sieve for finest juices
- Can be completely disassembled quick and easy cleaning
- High stability
- 230 V, 50 Hz, 1000 W max.
- WxHxD approx. 300 x 400 x 220 mm



Extra large filler spout



Drip-stop – no splashes and

Stainless steel

Automatic juicer AE 1918 CB

- Professional automatic juicer in high-quality stainless steel housing
- Fresh fruit and vegetable juices quickly prepared.
 Rich in vital substances for well-being, fitness and health
- 30 % more juice and vitamins
- Large filler spout (65 mm Ø)
- 3 speed levels (0-1-2) for different fruit hardness
- Pulp container (approx. 1.5 litre capacity)
- Open juice spout
- Drip-stop due to a folding juice spout
- Lock with safety switch
- Stainless steel sieve for finest juices
- Can be completely disassembled quick and easy cleaning
- High stability
- 220–240 V, 50/60 Hz, 400 W max.
- WxHxD approx. 272 x 295 x 171 mm



Large filler spout (65 mm Ø)



Drip-stop due to a folding juice spout





Glass kitchen scale KW 1515 CB

- Extra-flat digital kitchen scale
- Weighing surface made of high-quality glass
- Clearly legible LCD display
- Weights up to 5 kg (1 g scaling)
- Adjustable measuring units: g, lb-oz, ml, fl-oz
- Automatic switch-off
- On/off switch
- Tare function (additive weighed function)
- High stability due to rubberized feet
- Low battery indication
- Battery-operated: 1 x CR 2032 (battery supplied)
- WxHxD approx. 150 x 17 x 220 mm

Kitchen scale KW 1421 CB

Stainless steel

- Extra-flat digital kitchen scales with permanent clock und temperature information
- Stainless steel weighing surface
- Clearly legible, high-quality multifunction LCD display
- Weights up to 5 kg (1 g scaling)
- Adjustable measuring units: kg, g, lb, oz
- Automatic switch-off for weighing function
- On/off switch
- Tare function (additive weighed function)
- Battery-operated: 3 x AAA (batteries supplied)
- WxHxD approx. 160 x 18 x 230 mm

Food dryer DR 448 CB

- Foot dryer dries fruit, vegetables, herbs, meat etc. Rich in essential minerals for well-being, fitness and health
- 2 temperature stages
- Variable use by 5 large, transparent, and stackable level (easy cleaning)
- Circulation fan, air circulation function
- Overheating protection
- 220-240 V, 50 Hz, 300 W
- WxHxD approx. 330 x 315 x 327 mm



Can also be combined as a suitable kitchen set

Art. no. 615 151 PU 6
EAN 4 004 470 637 304
Art. no. 615 155 PU 6
EAN 4 004 470 151 558
Art. no. 615 156 PU 6
EAN 4 004 470 151 565
Art. no. 615 157 PU 6

4 004 470 151 572



Variable use by 5 large, transparent, and stackable levels (easy cleaning)

Art. no. 614 211 EAN 4 004 470 142 112

PU 6

Art. no. 604 480 EAN 4 004 470 616 996









Bag sealer FS 1014 CB

52

- Ideal for dividing food into portions
- Electronically controlled bag sealer
- Seals and separates in one operation
- Strong extraction pump
- With bag storage view window
- 2 indicator lights
- Cord storage in base
- Incl. a roll of film (3 m)
- 220–240 V, 50/60 Hz, 100 W
- WxHxD approx. 330 x 80 x 125 mm

Spare rolls:

Art. no. 8900216

4 006 160 900 217 PU 10 **EAN**

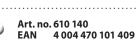
Fondue deep fat pan FFR 1290 CB

- Cool touch housing
- Capacity: 1 litre oil/frying fat
- Deep frying basket with removable
- Continuously variable thermostat
- Control panel with display
- 6 fondue forks marked in colour
- Protective ring against spray/fork holder
- Changeable odour and fumes filter
- Overheating protection
- 220-240 V, 50 Hz, 840 W
- WxHxD approx. 190 x 240 x 190 mm

Deep fat fryer FR 2223 CB

- Cool touch housing
- Capacity: approx. 2 litre oil/frying fat
- Oil container with non-stick coating
- Large frying basket, can be raised and lowered with the lid closed
- Pop-up lid with viewing window (detachable)
- On/off switch (0-1)
- Continuously adjustable thermostat with indicator light (130 °C-190 °C)
- 2 indicator lights for power and heating
- Changeable odour and fumes filter
- Collecting container for condensation
- 2 recessed grips for safe transport
- 230 V, 50 Hz, 1800 W
- WxHxD approx. 245 x 260 x 320 mm

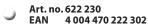




PU 6

Art. no. 612 900 4 004 470 129 007

PU 4



PU₂















Removable oil container

Deep fat fryer FR 2287 CB

- Cool touch housing
- Capacity: 3 litre of oil/frying fat
- Removable oil container (non-stick coated)
- Large frying basket(can be raised or lowered with the lid closed)
- Pop-up lid with viewing window
- Continuously adjustable thermostat (130 °C–190 °C)
- 30 minute timer with shut-off signal
- 2 indicator lights for temperature/operation
- Changeable odour and fumes filter
- Cable rewind
- 230 V, 50 Hz, 2000 W
- WxHxD approx. 260 x 260 x 420 mm

Deep fat fryer FR 2253 CB

- Stainless steel applications
- Capacity: 2.5 litre of oil/frying fat
- Oil container (non-stick coated)
- Pop-up lid with viewing window (removable)
- Continuously adjustable thermostat (130 °C–190 °C)
- 2 indicator lights for temperature/operation
- Odour and fumes filter
- Drip tray
- Carrying handles (heat-insulated)
- Overheating protection
- 230 V, 50 Hz, 1600 W
- WxHxD approx. 310 x 230 x 310 mm





Stainless steel deep fat fryer FR 2264 CB

- Housing, lid, heating coil made of stainless steel
- Cool zone technology heating coils immersed directly in the oil for rapid heating and for odorless frying


 Capacity: 3 litre of oil/frying fat
- Continuously adjustable thermostat with indicator light
- Removable fat container (enamelled)
- Stainless steel heating coil (removable)
- Drip tray

54

- Carrying handles (heat-insulated)
- Cord storage
- Overheating protection
- 230 V, 50 Hz, 2000 W
- WxHxD approx. 215 x 240 x 405 mm

Hot air fryer FR 2301 H CB

- Oil and fat free hot air fryer
- Low smoke or odors
- Time and energy-saving cooking
- Cool touch handle
- Stainless steel inserts
- Capacity: 2.2 litre
- Removable container (non-stick coated) with safety switch
- Continuously adjustable thermostat (80°C–200°C)
- 60 minute timer with shut-off signal
- 2 indicator lights for temperature/operation
- Overheating protection
- 220-240 V, 50/60 Hz, 1500 W
- WxHxD approx. 265 x 335 x 315 mm



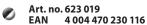


Capacity: 2.2 litre



Art. no. 622 641 4 004 470 226 416

PU₂









Rice cooker RK 2282 CB

- Rice cooker and steam cooker in one
- Rice cookler for easy preparation and keeping warm all types of rice, pulses, soups, cereals
- Stainless steel housing
- Additional aluminium steamer insert for vitaminretaining steam cooking of e.g. vegetables, potatos and fish
- Safety glass lid with steam outlet
- Removable pot (non-stick coating)
- For max. 1300 g of rice (uncooked weight) yields approximately 2500 g cooked rice
- Automatic keep warm mode when cooking has finished
- Automatic switch-off (energy-saving)
- On/off switch
- Cool touch handles
- Removable supply cable
- Safety function: can only be switched on when pot is in position
- 3 indicator lights for cooking, keeping warm and mains
- Accessories: measuring beaker (160 ml max.), rice spoon
- 220-240 V, 50/60 Hz, 700 W
- WxHxD approx. 310 x 310 x 260 mm



Incl. aluminium steamer insert

Bread maker CB 594

- Fully automatic dough and bread preparation (kneading, rising, baking)
- Non-stick coated baking form (removable)
- 3 litre capacity (corresponds to about 1300 g bread)
- 9 baking programs / 31 available settings
- Programs: Normal, french, whole wheat, sweet, dough, cake, sandwich, baking, fast baking
- Marmalade program
- Warming function
- Electronic control panel with LCD display and audible signal
- 13 hour timer
- Variably settable dough quantity
- Variable crust browning control (light, medium, dark)
- Cool touch housing
- Lid with viewing window
- 2 kneading pegs
- Accessories: measuring beaker and spoon
- 230 V, 50 Hz, 800 W
- WxHxD approx. 400 x 290 x 260 mm

Bread maker BBA 566 CB

- Fully automatic dough and bread preparation (kneading, rising, baking)
- Non-stick coated baking form (removable)
- 2 litre capacity (corresponds to about 1000 g bread)
- 12 baking programs / 39 available settings
- Programs: Normal, french, whole wheat, fast baking, sweet, ultra fast baking I, ultra fast baking II, dough, jam, cake, sandwich, baking
- Marmalade program
- Extra bake function
- Warming function
- Electronic control panel with backlight LCD display
- 13 hour timer
- Variably settable dough quantity
- Variable crust browning control (light, medium, dark)
- Cool touch housing
- Lid with viewing window (removable)
- 230 V, 50 Hz, 600 W
- WxHxD approx. 405 x 305 x 265 mm



Art. no. 622 821



Art. no. 605 940 4 004 470 059 403



Art. no. 605 660 4 004 470 056 600











Hot dog maker & egg boiler

Steam cooker DG 1218 CB

56

- Steam cooker for the healthy cooking of food without burning vitamins
- 3 steam cooker containers (1 lid, 1 rise bowl)
- Semi-transparent water tank (1.6 litre)
- Drip bowl for the collection of juices
- 60 minute timer
- Water replenishable during operation
- Water level indicator
- Easy to clean
- Overheating protection
- 220-240 V, 50 Hz, 650-750 W
- WxHxD approx. 300 x 420 x 210 mm

Steam cooker DG 2286 CB

- Steam cooker for the healthy cooking of food without burning vitamins
- Water-inflow-control faster steam generation
- 3 steam cooker containers, 1 lid, 1 rise bowl
- High-grade steel base
- Programmable digital timer
- Incl. LCD display (blue illuminated)
- Incl. power control light
- Drip pan for collecting liquids
- Water level indicator
- Add more water during operation
- Easy to clean
- Overheating protection
- 220-240 V, 50/60 Hz, 700-800 W
- WxHxD approx. 310 x 445 x 240 mm

Hot dog maker HDM 462 EK N CB

- Hot dog maker and egg boiler in one
- For 1 to 14 small sausages (e. g. "Frankfurter", "Vienna sausages")
- Heated stainless steel skewer
- Preparation of up to 6 eggs
- Removable egg holder
- Transparent steam tank (removable)
- Non-stick coated water bowl
- 2 separate switches for spike and steamer (blue illuminated)
- Incl. measuring cup with egg pricker
- **230 V, 50 Hz, 380 W**
- WxHxD approx. 235 x 270 x 160 mm



High-grade steel base incl. LCD display / timer with backlight





Art. no. 612 185 4 004 470 121 858



Art. no. 622 861 4 004 470 228 618



Art. no. 604 620 4 004 470 046 205





PU₆



■ Contact grill for double-sided, fat-free grilling

- Fat drainage channel and drip tray (tray removable for easy cleaning)
- 2000 watts

Contact grill

KG 2242 ČB

- Stainless steel housing
- Continuously adjustable thermostat
- Short cooking times
- Non-stick grill plates with extra deep grooves for strong grill pattern and smooth fat drainage
- Large, heat-insulated handle
- 2 indicator lights for power supply and heating
- Temperature "ready" display
- Large grill area: approx. 29.5 x 23.5 cm
- Cord storage
- Versatile, can be used for e.g. panini, steaks, fish or vegetables
- 220-240 V, 50/60 Hz, 2000 W
- WxHxD approx. 335 x 145 x 335 mm



Stainless steel housing

Contact grill KG 2284 ČB

- Contact grill for double-sided, fat-free grilling
- Barbecue grill 180° opening enables grilling on a large surface
- Fat drainage channel and drip tray (tray removable for easy cleaning)
- 2000 watt
- Stainless steel housing
- Continuously adjustable thermostat
- Short cooking times
- Scratch-resistant, ceramic coated grill plates with extra deep grooves for strong grill pattern and optimal fat runoff
- Large, heat-insulated handle
- 2 indicator lights for power supply and heating
- Temperature "ready" display
- Large grill areas: 2x approx. 29.5 x 23.5 cm
- Cord storage
- Versatile, can be used for e.g. panini, steaks, fish or vegetables
- 220-240 V, 50/60 Hz, 2000 W
- WxHxD approx. 356 x 145 x 336 mm



coating



Stainless steel housing



Barbecue grill – 180° opening enables grilling on a large surface



Art. no. 622 421 4 004 470 224 214

PU₃



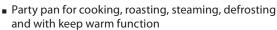












- Quick heating and long keep warm function
- Removable supply line with continuously adjustable
- Ceramic coated pan (scratch-proof and easy to clean)
- Ø 32 cm, depth: 3.5 cm
- Heat-resistant glass lid with handle
- Heat-insulated carrying handle
- 220-240 V, 50/60 Hz, 1500 W
- WxHxD approx. 380 x 160 x 400 mm

Party pan PP 1291 CB

- Party pan for cooking, roasting, steaming, defrosting and with keep warm function
- Quick heating and long keep warm function
- Removable supply line with continuously adjustable thermostat
- Non-stick coated pan (easy to clean)
- Ø 38 cm, depth: 4 cm
- Heat-resistant glass lid with handle
- Heat-insulated carrying handles
- 220-240 V, 50 Hz, 1400 W
- WxHxD approx. 450 x 140 x 400 mm



Scratch resistant ceramic coating



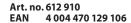
(€ €

Art. no. 622 332

4 004 470 223 323













Party pan

PP 2283 C CB

- Party pan for cooking, roasting, steaming, defrosting and with keep warm function
- Quick heating and long keep warm function
- Removable supply line with continuously adjustable
- Ceramic coated pan (scratch-proof and easy to clean)
- Ø 42 cm, depth: 9 cm
- Heat-resistant glass lid with handle
- Heat-insulated carrying handles
- 220-240 V, 50/60 Hz, 1500 W
- WxHxD approx. 430 x 145 x 490 mm

Raclette grill RG 2247 ČB

- Cool touch housing
- For grilling and browning
- Removable grill plate
- 8 pans
- 8 wooden spatulas
- Continuously adjustable thermostat
- Indicator light
- Non-stick coating on the grill plates and pans (easy to clean)
- Grill area: approx. 40.5 x 30 cm
- Safe base due to rubberized feet
- 220-240 V, 50/60 Hz, 1200-1400 W
- WxHxD ca. 430 x 130 x 340 mm



Scratch resistant ceramic coating



8 wooden spatulas



Art. no. 622 832 4 004 470 228 328











60









2 in 1 Raclette grill RG 2279 CB

- Cool touch housing
- For grilling and browning
- Turning iron plate Combination grill area for grilling fish (smooth surface) or meat (exta deep grooves for an intense grill pattern)
- Natural grill stone for a healthy, low-fat grilling
- Total grill area: ca. 46 x 23 cm (2x ca. 23 x 23 cm)
- 8 pans, 8 wooden spatula
- Continuously adjustable thermostat (blue illuminated)
- Non-stick coating on the grill plates and pans (easy to clean)
- **220–240 V, 50/60 Hz, 1200–1400 W**
- WxHxD approx. 465 x 150 x 235 mm

Barbecue standing grill **BQS 2244 CB**

- Stand grill in an attractive design with low smoke emission and low smell
- Continuously adjustable thermostat with indicator light
- Chromed grill grid
- Removable grill and heating elements for easy cleaning
- Cool touch housing
- Metal drip tray
- Wind protection (removable)
- Additional tray
- Can be converted to a table grill
- Grill height: approx. 80 cm
- Grilling surface: 35.5 x 24.5 cm
- 230 V, 50 Hz, 2000 W
- WxHxD approx. 510 x 820 x 370 mm



Natural grill stone for a healthy, low-fat grilling



adjustable thermostat (illuminated in blue)

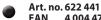




Combination grill area for grilling fish or meat (turning iron plate)













61





Barbecue table grill BQ 2243 CB

- Table grill in an attractive design with low smoke emission and low smell
- Continuously adjustable thermostat with indicator light
- Chromed grill grid
- Removable grill and heating elements for easy cleaning
- Cool touch housing
- Metal drip tray
- Wind protection
- Grilling surface: 36 x 25 cm
- **230 V, 50 Hz, 2000 W**
- WxHxD approx. 510 x 145 x 370 mm

Barbecue table grill BQ 1240 N CB

- Table grill in an attractive design without fire and smoke
- Cool touch housing
- On/off switch with indicator lamp
- Removable grill and heating elements for easy cleaning
- Metal drip tray
- Grilling surface: 35.5 x 24.5 cm
- 230 V, 50 Hz, 2000 W
- WxHxD approx. 480 x 100 x 360 mm









Vertical Doner Multigrill DVG 2410 CB

- 2x heating zones for separate temperature control (2 Burner)
- Sturdy grill hood with integrated temperature display
- Control knobs for continuous temperature setting
- 48,5 x 37,5 cm grill area comprising of one enameled grill rack (dishwasher safe)
- 48,5 cm long warming rack (enameled)
- Removable grease collection tray for easy cleaning

62

- Housing and side trays made of powder-coated steel
- Two wheels for convenient movement
- Convenient storage basket for different grilling utensils
- Large storage room / Storage for gas bottle
- Incl. gas pressure reduction valve and gas tube for Germany and Austria

Specifications

- Burners: 2
- Main burner: 2x 2,75 kW / 5,5 kW
- Gas consumption: 400 gr/h
- Operating pressure: 50 mbar
- Ignition: Piezo ignition system
- Gas category: 13B/P(50)
- Gas type: Butane, propane, or their mixtures
- Target destinations: D, A, CH
- CE certification: Intertek institute, certification number: 0359BU1034
- WxHxD approx. 970 x 1000 x 550 mm



Integrated temperature display



Convenient storage basket for different grilling utensils



Grill rack and warming rack

- Vertical Doner Multigrill for fat-free grilling of chickens, kebab/gyros or meat skewers
- Thanks to its vertical position, escaping jus drips directly into the stainless steel fat tray
- Internal lighting
- Cooking chamber: approx. 21 litre
- Incl. 1 rotary spit for chickens or kebab/gyros
- Incl. 7 meat skewers
- 60 minute timer with end signal
- 2 temperature settings (750/1500 W)
- Indicator light
- 220-240 V, 50/60 Hz, 1500 W
- WxHxD approx. 282 x 446 x 334 mm



1 rotary spit for

chickens or kebab/gyros



7 meat skewers



Art. no. 622 621 EAN 4 004 47 4 004 470 226 218

PU₁

Art. no. 624 101 4 004 470 241 013

PU₁





Convection oven HLO 2280 CB

- Gentle cooking by circulating hot air, low-fat and vitamin-preserving
- Many different uses for baking, roasting, grilling, steaming, braising, defrosting, heating, barbecuing (easy to use)
- Halogen heating element for faster heating
- Saves time and energy: requires up to 45 % less energy than a conventional oven
- Ideal for small kitchens and mobile use
- Continuously adjustable thermostat from 0–200 °C
- 12 litre interior
- Glass bowl: Ø 33 cm
- Container made of safety glass heat and scratch-resistant (dishwasher-safe)
- 60 minute timer with alarm when cooking is completed
- Indicator lights for operation and temperature
- Safety switch, practical safety handle
- Heat-insulated carrying handles
- Accessories: upper and lower grid, steamer insert, tongs, skewers, lid holder
- 220-240 V, 50/60 Hz, 1200-1400 W
- WxHxD approx. 380 x 335 x 355 mm





Steamer insert

Mini oven MB 2245 CB

- 8 litre capacity
- Top and bottom heat
- 15 minute timer
- 2 quartz heating elements
- Pull-out grill grid
- Baking tray
- Drawer for crumbs
- Overheating protection
- 220-240 V, 50/60 Hz, 800 W
- WxHxD approx. 365 x 220 x 250 mm







BOMANN



Multi pizza oven MPO 2246 CB

- Pizza oven ideal for grilling and crisping up
- Large grill, ideal for pizza (26 x 25 cm)
- Including baking tray (23.5 x 22 cm)
- Capacity: approx. 12 litre
- Top and bottom heat (combined operation possible)
- 4-step switch (top heat, bottom heat, top and bottom heat combined, off)
- 2 quartz heating elements
- 60 minute timer with end signal
- Stainless steel handle
- Crumb tray
- Overheating protection
- 220-240 V, 50/60 Hz, 1000 W
- WxHxD approx. 375 x 220 x 330 mm

Multi oven MBG 2249 CB

- 28 litre capacity
- Circulating air
- Top and bottom heat, combined operation
- Revolving spit
- 60 minute timer with end signal
- 5-step switch (top/bottom/top and bottom heat/ revolving spit/off)
- Variable temperature control (100°C–230°C)
- Indicator light
- Includes grill grid, baking tray, revolving spit
- Includes tongs for removing the grill grid and baking tray, tool for removing the revolving spit
- Large viewing window
- 220-240 V, 50/60 Hz, 1500 W
- WxHxD approx. 520 x 335 x 420 mm



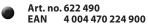
Incl. baking tray (23.5 x 22 cm)



Incl. revolving spit



Art. no. 622 461 EAN 4 004 470 224 610







65





Multi oven MBG 2252 CB


- 28 litre capacity
- Circulating air
- Top and bottom heat, combined operation
- Revolving spit
- 60 minute timer with end signal
- 6 level switch
 - Top and bottom heat
 - Top and bottom heat + circulating air
 - Top heat + circulating air
 - Top heat + revolving spit
 - Top and bottom heat + revolving spit + circulating air
 - Off
- Variable temperature control (100°C–230°C)
- Indicator light
- Includes grill grid, baking tray, revolving spit
- Includes tongs for removing the grill grid and baking tray, tool for removing the revolving spit
- Large viewing window
- 220-240 V, 50/60 Hz, 1500 W
- WxHxD approx. 495 x 380 x 330 mm



Incl. revolving spit

Mini kitchen KK 2250 CB

- 2 hotplates
 - 1x Ø 18.5 cm, 1500 watt
 - 1x Ø 15.5 cm, 1000 watt
- 2 different operating controls for the hotplates:
- Small rotary switch level 0-4
- Large rotary switch level 0, 850, 1100 and 1500 watt
- 28 litre capacity
- Combined operation (baking and cooking at the same time)
- Top and bottom heat (900/600 watt)
- Possible baking/grilling alternatives:
- Top and bottom heat
- Only bottom heat
- Top heat
- Infinitely adjustable thermostat
- Indicator light
- Oven door with viewing window
- Including grill grating, baking sheet, and crumbs drawer, as well as hookable handle for pulling out the sheet/grating
- Power supply:
 - 600 watt oven (bottom heat), 900 watt oven (top heat)
- 1000 watt hotplate (small), 1500 watt hotplate (large)
- 3400 watt (total power consumption)
- 220-240 V, 50 Hz, 3400 W
- WxHxD approx. 518 x 415 x 360 mm



4 004 470 225 204 PU₁















Microwave MW 2288 CB

- 700 watt microwave
- 20 litre oven capacity
- 6 level

66

- Rotating plate, Ø approx. 24.5 cm
- 30 minute timer with end signal
- Oven light
- Large viewing window
- **230–240 V, 50 Hz, 1200 W**
- WxHxD approx. 455 x 265 x 340 mm

Microwave with grill MWG 2289 CB

- 700 watt microwave
- 900 watt grill
- 20 litre oven capacity
- 5 microwave power level
- 3 levels in combined operation (grill/microwave)
- 1 grill level
- Rotating plate: Ø approx. 24.5 cm
- Cooking grid: Ø approx. 20.0 cm
- 30 minute timer with end signal
- Oven light
- Large viewing window
- 230-240 V, 50 Hz, 1200 W
- WxHxD approx. 455 x 265 x 340 mm

Art. no. 622 880

4 004 470 228 892

PU 1

PU 1



Art. no. 622 890 EAN 4 004 470 228 908

Art. no. 622 899

Art. no. 622 891

EAN 4 004 470 228 991

4 004 470 228 915

PU 1

PU 1

BOMANN[®]







Convection



Microwave with grill and convection MWG 2285 H CB

- Stainless steel front
- 800 watt microwave power
- 1350 watt grill
- 1350 watt convection
- Quick-start function
- 20 litre capacity
- 11 microwave power level
- 2 level in combined operation (grill/microwave)
- 4 level in combined operation (convection/microwave)
- 1 grill level
- 10 temperature settings for convection
- 9 automatic programs incl. defrost program
- Rotating plate, Ø approx. 24.5 cm
- Grilling grid, Ø approx. 20.0 cm
- 95 minute timer with end signal
- Quartz heating elements
- Digital clock
- Child lock
- Oven light
- 230-240 V, 50 Hz, 1200 W
- WxHxD approx. 455 x 262 x 375 mm

Microwave with grill and convection MWG 2281 H CB

- Stainless steel housing
- Reflecting glass front
- 800 watt microwave
- 1200 watt grill
- 1200 watt convection
- 23 litre capacity
- 5 microwave power level
- 2 level in combined operation (microwave/grill)
- 10 level in combined operation (microwave/convection)
- 1 grill level
- 10 temperature settings for convection
- 10 automatic programs
- 2 defrost programs
- Rotating plate, Ø approx. 27.0 cm
- Grilling grid, Ø approx. 21.0 cm
- 95 minute timer with end signal
- Quartz heating elements
- Digital clock
- Child lock
- Oven light
- 230 V, 50 Hz, 1300 W
- WxHxD approx. 485 x 295 x 405 mm









Stand-alone/ **Under-cabinet mounting**

Double-grill microwave MWG 2218 H CB

- Stainless steel housing
- Stainless steel interior
- Double grill for, for example, crispy pizza, baguettes, soufflés, etc. (1100 watt top heat, 500 watt lower heat)
- 900 watt microwave
- 1600 watt double grill
- 2500 watt convection
- Quartz top heating element
- 25 litre capacity
- 5 microwave power levels
- 10 temperature settings convection
- 10 automatic programs
- Defrost program
- Quick-start program
- Incl. pizza program and pizza stone, Ø approx. 30.0 cm
- Incl. enameled rotating plate, dishwasher-safe and scratchproof, Ø approx. 30.0 cm
- Grilling grid, Ø approx. 25.0 cm
- 95 minute timer with end signal
- Start delay
- Digital clock
- Child lock
- Oven light
- 230 V, 50 Hz, 1500 W
- WxHxD approx. 510 x 300 x 430 mm



Pizza function incl. pizza stone

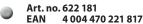
PU₁

Combined microwave oven with grill MWG 2211 U CB

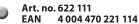
- Stainless steel front
- 800 watt microwave
- 1000 watt grill
- 20 litre capacity
- 5 microwave power level
- 2 level in combined operation
- 1 grill level
- 8 automatic programs
- Defrost programs, selectable according to time and weight
- Quick-start program
- Rotating plate, Ø approx. 24.5 cm
- Grilling grid, Ø approx. 21.0 cm
- 95 minute timer with end signal
- Easy Tronic, digital clock, child lock
- Oven light
- Large viewing window
- Can be positioned as required or used as a built-under appliance (incl. installation material)
- 230 V, 50 Hz, 1250 W
- WxHxD approx. 460 x 285 x 370 mm



Built-under appliance









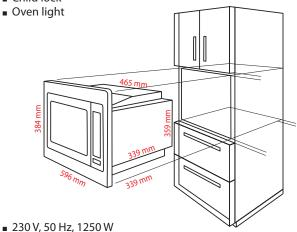






Built-in microwave with grill MWG 2215 EB

- Built-in microwave with frame
- Stainless steel front, stainless steel interior
- 800 watt microwave
- 1000 watt grill
- 5 microwave power level
- 2 level in combined operation (grill/microwave)
- 1 grill level
- 8 automatic programs
- Defrost programs, selectable according to time and weight
- 20 litre capacity
- Rotating plate, Ø approx, 24.5 cm, grilling grid, Ø approx. 21 cm
- 95 minute timer with end signal
- Start delay
- Child lock



- Appliance (WxHxD): 465 x 359 x 339 mm Appliance with frame (WxHxD): 596 x 384 x 339 mm

PU₁

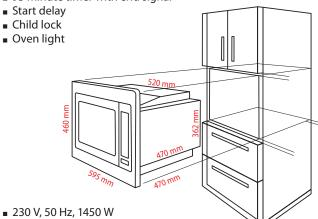
■ Weight: approx. 14 kg

- Built-in microwave with frame
- Stainless steel front, stainless steel interior
- 900 watt microwave

MWG 2216 H EB

- 1100 watt grill
- 2500 watt convection function
- 5 microwave power level
- 2 level in combined operation (grill/microwave)
- 2 level in combined operation (convection/microwave)
- 1 grill level
- 10 temperature settings for convection (130 °C-220 °C)
- 10 automatic programs
- 2 defrost programs, 1 quick-start program
- 25 litre capacity
- Rotating plate, Ø approx, 32.0 cm, grilling grid, Ø approx. 26.0 cm

■ 95 minute timer with end signal



- Appliance (WxHxD): 520 x 362 x 470 mm
- Appliance with frame (WxHxD): 595 x 460 x 470 mm
- Weight: approx. 21 kg

Art. no. 622 151 4 004 470 221 510













- Built-in microwave oven
- Stainless steel front/interior
- LED display
- Digital clock
- 800 watt microwave
- 1000 watt grill
- 6 microwave power level
- 2 level in combined operation (microwave/grill/convection)
- 1 grill level
- 9 automatic programs
- Defrost program
- Quick-start program
- 20 litre capacity
- Rotating plate, Ø approx. 24.5 cm
- Grill rack, Ø approx. 20.0 cm
 95 minute timer with end signal
 Child lock
 Oven light

 230 V, 50 Hz, 1200 W
- Appliance (WxHxD): 450 x 285 x 375 mm ■ Appliance with frame (WxHxD): 595 x 385 x 375 mm

PU 1

■ Weight: approx. 14.5 kg

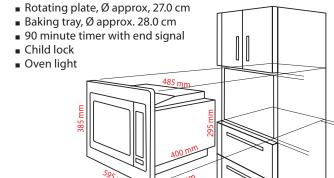
- Built-in microwave oven
- Stainless steel front/interior

and convection

- LCD display
- Digital clock
- 900 watt microwave
- 1950 watt grill
- 1950 watt convection
- 6 microwave power levels
- 3 levels in combined operation (microwave/grill/convection)

MWG 2269 H EB

- 1 grill level
- 10 temperature settings for convection (110 °C–200 °C)
- 13 automatic programs
- Defrost program
- Quick-start program
- 25 litre capacity



- 230 V, 50 Hz, 1400 W
- Appliance (WxHxD): 485 x 295 x 440 mm
- Appliance with frame (WxHxD): 595 x 385 x 440 mm
- Weight: approx. 17.5 kg

(**(**



EKP 5027 CB

- Hotplate, Ø approx. 180 mm, 1500 watt
- Infinitely adjustable thermostat
- Indicator light
- Heat-resistant finish
- High stability
- 230 V, 50 Hz, 1500 W
- WxHxD approx. 360 x 70 x 285 mm

Double hotplate

- 2 hotplates
 - 1 x Ø approx. 180 mm, 1500 watt
 - 1 x Ø approx. 150 mm, 1000 watt
- 2 continuously variable thermostats
- 2 indicator lights
- Heat-resistant finish
- High stability
- 230 V, 50 Hz, 2500 W
- WxHxD approx. 570 x 70 x 285 mm

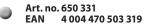
DKP 5028 CB



- Stainless steel housing
- 2 hotplates
 - 1 x Ø approx. 185 mm, 1500 watt
- 1 x Ø approx. 155 mm, 1000 watt
- 2 continuously variable thermostats
- 2 indicator lights
- Incl. 2 mountable cool touch handles
- High stability
- 230 V, 50 Hz, 2500 W
- WxHxD approx. 590 x 70 x 280 mm (with handles)









Single induction hotplate EKI 5026 CB

Single induction hotplate **EKI 5014 CB**

Double induction hotplate DKI 5029 CB

- Induction hotplate with high-quality, eco-friendly glass-ceramic-surface
- Heating only takes seconds thanks to induction technology
- Scratch-resistant smooth cooking area, very easy to clean
- ECO-Save 55 % time savings compared to conventional cooking plates, no preheating phase, energy saving
- Automatic pot detection automatic switch-off in the case of non-induction pots
- 10 power level and 10 temperature level with LED indication $(60^{\circ} \text{ C} - 240^{\circ} \text{ C})$
- Electronic sensor touch control panel with display for comfortable operation
- 3 LED indicator lights
- 180 minute timer with automatic switch-off and end signal
- Countdown indication
- Automatic switch-off after 120 min. without operation
- Automatic switch-off after removal of the pot
- Child lock
- High stability due to non-slip feet
- 220-240 V, 50/60 Hz, 2000 W
- WxHxD approx. 290 x 65 x 370 mm

4 004 470 502 619

- Induction hotplate with high-quality, eco-friendly Schott-Ceran® glassceramic surface
- Heating only takes seconds thanks to induction technology
- Scratch-resistant smooth cooking area, very easy to clean
- ECO-Save 55 % time savings compared to conventional cooking plates, no preheating phase, energysaving
- Automatic pot detection automatic switch-off in the case of non-induction pots
- 10 power level and 10 temperature
- Electronic control panel with display
- Easy to handle because of oversized buttons
- Power indication on LED display
- 180 minute timer with automatic switch-off and end signal
- Automatic switch-off after 120 min. without operation
- Automatic switch-off 15 sec. after removal of the pot
- 7 LED indicator lights
- High stability due to non-slip feet
- **230 V, 50 Hz, 2000 W**
- WxHxD approx. 280 x 65 x 360 mm

- Induction double hotplate with high-quality, eco-friendly glassceramic-surface
- Heating only takes seconds thanks to induction technology
- Scratch-resistant smooth cooking area (very easy to clean)
- ECO-Save 55% time savings compared to conventional cooking plates, no preheating phase, energy saving
- Automatic pot detection automatic switch-off in the case of noninduction pots
- LED display
- Each hob with 16 function levels -6 power levels and 10 temperature levels (60 °C-240 °C)
- Electronic Sensor Touch control panel with display for comfortable operation
- 2x 3 LED indicator lights
- 180 minute timer with automatic switch-off and end signal
- Countdown indication on the LED display
- Automatic switch-off after 120 min. without operation
- Automatic switch-off after removal of the pot
- High stability due to non-slip feet
- 220-240 V, 50/60 Hz, 3500 W max.
- WxHxD approx. 610 x 75 x 365 mm





PU 4





Art. no 650 291 4 004 470 502 919

PU₂











Steam iron 74 DB 785 CB

- Special stainless steel sole plate
- Steam jet function, spray device and vertical steam
- Variable temperature control
- Continuous steam regulation
- Dry function (steam can be switched off)
- Practical self-cleaning function
- Transparent water container (approx. 135 ml)
- Cable attached via 360° turnable joint
- Indicator light
- 220-240 V, 50/60 Hz, 1700 W
- WxHxD approx. 110 x 140 x 260 mm

Steam iron DB 765 CB

- Special stainless steel sole plate
- Steam jet function, spray device and vertical steam
- Variable temperature control
- 3-level steam control
- Dry function (steam can be switched off)
- Practical self-cleaning function
- Transparent water container (approx. 130 ml)
- Cable attached via 360° turnable joint
- Indicator light
- 230 V, 50 Hz, 2000 W
- WxHxD approx. 115 x 155 x 275 mm

Steam iron DB 780 CB

- Special stainless steel sole plate
- Steam jet function, spray device and vertical steam
- Variable temperature control
- Continuous steam regulation
- Dry function (steam can be switched off)
- Practical self-cleaning function
- Transparent water container (approx. 200 ml)
- Cable attached via 360° turnable joint
- Indicator light
- 220-240 V, 50/60 Hz, 2200 W
- WxHxD approx. 110 x150 x 275 mm





BOMANN®





Steam iron DB 766 CB

- Special stainless steel sole plate
- Steam jet function, spray device and vertical steam
- Variable temperature control
- Steam control
- Dry function (steam can be switched off)
- Anti-calc system
- Anti-drip function
- Practical self-cleaning function
- Transparent water container (approx. 200 ml)
- Open, rubberised handle
- Cable attached via 360° turnable joint
- Indicator light
- 220-240 V, 50/60 Hz, 2500 W
- WxHxD approx. 124 x 144 x 280 mm

Steam iron DB 784 CB

- Special stainless steel sole plate
- 7 functions:
- Spray device
- Steam jet function
- Vertical steam
- Dry function (steam can be switched off)
- Self-cleaning function (switchable)
- Anti-drip function
- Anti-calc system
- Variable temperature control
- Continuous steam regulation
- Transparent water container (approx. 360 ml)
- Cable attached via 360° turnable joint
- Indicator light
- 220-240 V, 50/60 Hz, 2500 W
- WxHxD approx. 115 x 150 x 290 mm

BOWAN BOWAN



Ceramic

Steam iron DB 781 CB

- Scratch-resistant ceramic sole plate with outstanding sliding behaviour
- 5 functions:
- Spray device
- Steam jet function
- Vertical steam
- Dry function (steam can be switched off)
- Self-cleaning function (switchable)
- Variable temperature control
- Continuous steam regulation
- Transparent water container (approx. 250 ml)
- Cable attached via 360° turnable joint
- Indicator light
- Measuring cup
- 220-240 V, 50/60 Hz, 1800-2200 W
- WxHxD approx. 118 x 134 x 280mm

Ceramic

Steam iron DB 782 CB

- Scratch-resistant ceramic sole plate with outstanding sliding behaviour
- 7 functions:
 - Spray device
 - Steam jet function
 - Vertical steam
 - Dry function (steam can be switched off)
 - Self-cleaning function (switchable)
 - Anti-drip function
 - Anti-calc filter system
- Variable temperature control
- 4-level steam control (0-1-2-3)
- Transparent water container (approx. 360 ml)
- Rubberised handle for non-slip handling
- Rubberised rest for excellent stability
- Cable attached via 360° turnable joint
- Indicator light
- 220-240 V, 50/60 Hz, 2400-2800 W
- WxHxD approx. 120 x 160 x 300 mm



Easy-running, scratch-resistant ceramic sole plate



Easy-running, scratch-resistant ceramic sole plate





Ceramic

Steam ironing unit **DBS 792 CB**

- Scratch-resistant ceramic sole plate with outstanding sliding behaviour
- Constantly high temperature and optimal steam generation
- Even and consistent heat distribution through 20 steam
- With steam jet function (horizontal and vertical)
- Constant high steam output: max. 80 g/min.
- Removable water tank (2.3 litre capacity), in case of average operation sufficient for approx. 90 minutes
- Permanent refill function refilling of the water tank during the operation possible
- Continuously adjustable temperature control
- 2 anti-scale cartridges
- Extra large rest plate to provide the iron with a stable rest
- Arrestable holding device
- Long connection cable
- Cable take-up on the base
- 220-240 V, 50/60 Hz, 2000-2400 W
- WxHxD approx. 205 x 315 x 365 mm



Scratch resistant and smooth running ceramic sole plate



Removable water tank (2.3 litre capacity)



DBS 792 CB DBS 1793 CB

Replacement

cartridge for

Art. no. 8 936 110 EAN 4 006 160 632 606





- Scratch-resistant ceramic sole plate with outstanding sliding behaviour
- Electronic
- Control LCD display (blue illuminated) for indication of: steam, change indicator (anti-scale cartridge), service interval

Ceramic

- Constantly high temperature and optimal steam generation
- Even and consistent heat distribution through 20 spray nozzles
- With steam jet function (horizontal and vertical)
- Constant high steam output: max. 80 g/min.
- Removable water tank (2.3 litre capacity), in case of average operation sufficient for approx. 90 minutes
- Permanent refill function refilling of the water tank during the operation possible
- Continuously adjustable temperature control
- Incl. 2 anti-scale cartridges
- Extra large rest plate to provide the iron with a stable rest
- Arrestable holding device
- Long connection cable
- Cable take-up on the base
- 220-240 V, 50/60 Hz, 2000-2400 W
- WxHxD approx. 205 x 315 x 365 mm



Scratch resistant and smooth running ceramic sole plate



Removable water tank (2.3 litre capacity)



Control LCD display (blue illuminated)



Art. no. 607 927 4 004 470 079 272 Art. no. 607 921 4 004 470 079 210

PU₂ PU 2



Art. no. 617 933 4 004 470 179 330











Vertical steam ironing for hanging clothes



Gentle and effective method for removing creases from fabrics

Fabric steamer TDC 321 CB







- Obviates the need for tedious hand washing at home and when travelling
- Ideal for both small washes and for sensitive laundry items
- Washes quickly and effectively with a consistent result
- Low water, electricity and detergent consumption
- Ideally suited for camping, holidays and single households
- 15 minute timer
- Incl. drainage hose and water inlet
- Capacity: 13 litre max. / 1.5 kg
- 230 V, 50 Hz, 135 W
- WxHxD approx. 330 x 460 x 360 mm



15 minute timer



Incl. water inlet



Water level and drainage hose indicator

- Steamer for steam ironing, removes wrinkles and lint
- Gentle and effective method for removing creases from
- The gentle steam effect extends the lifespan of your clothes

1500 W

- Saves time over traditional ironing
- Also suitable for sensitive materials
- Vertical steam function
- Quick warm-up time through 1500 watt of power ready to use in around 50 seconds
- Detachable 1.2 litre capacity water tank
- Use for up to 40 mins on a full tank
- Steplessly height-adjustable telescopic pole (to 1.35 m) for individual adjustment to body height and for easy storage
- Constant steam output: around 30 g/min.
- Vertical steam ironing for hanging clothes, curtains etc.
- Anti-drip system
- Easy to transport through 2 large rollers and 2 360°
- Accessories: Trousers and clothes hanger, brush head, fabric brush attachment for removing wrinkles and bobbles
- On/off switch (illuminated)
- Overheating protection
- Fire protection fuse
- Cable length approx. 1.80 m
- 230 V, 50 Hz, 1500 W
- BxHxT ca. 340 x 1640 x 230 mm











Steam cleaner DR 905 CB

- Steam cleaner, cleans, disinfects and degreases without limescale residues and cleaning strip
- 3.5 bar max. steam pressure
- Approx. 300 ml water tank
- Extra-long cable (approx. 5 m)
- Overpressure protection
- Overheating protection
- Includes 9 accessories: 2x brush, nozzle, angle, fleece and windowcleaning attachments, hose, measuring beaker
- 220-240 V, 50/60 Hz, 1000 W
- WxHxD approx. 260 x 230 x 145 mm



2x round brush



Angle attachment



Jet nozzle attachment



Fleece



Universal cleaning attachment



Measuring cup

Steam cleaner **DR 906 CB**

- Steam cleaner, cleans, disinfects and degreases without limescale residues and cleaning strip
- 3.5 bar max. steam pressure
- Approx. 600 ml water tank
- Aluminum boiler
- Indicator light (mains and standby)
- Safety tank lid with pressure relief valve
- Overheating protection
- On/off switch protected against water spray
- Practical carrying handle
- Smooth-running wheels
- Steam control on the handle
- Incl. 9 accessories: 2-part extendable insertable tube, floor brush, non-woven cloth, window wiper, jet nozzle attachments, round brush attachment, funnel, measuring beaker
- **230 V, 50/60 Hz, 1350 W**
- WxHxD approx. 230 x 310 x 320 mm









Extendable insertable tube Window wiper



Angle attachment

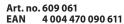


Art. no. 609 051

4 004 470 090 512

PU₂

















Fleece attachment for thorough cleaning



Window-cleaning attachment, cleans without streaks and limescale residue

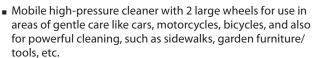


Accessories: 2x microfiber cloth, measuring beaker, window cleaner, nozzle, brush, of the components carpet glider attachment



Space-saving storage by easy separation

High-pressure cleaner HDR 9013 CB



- Approx. 90 bar
- Delivery volume: 300 l max./h (5 l max./min.)
- Area capacity: approx. 20 m²/h
- Inlet temperature: 40 °C max.
- 1400 W max.
- Integrated water filter for protection of the pump against entry of dirt
- Large work reach by 5 m long connection cable and 5 m long high-pressure hose
- Compact housing with low weight (5.7 kg)
- Quick, clean and easy use of detergents with the practical detergent bottle (300 ml)
- Adjustable high-pressure nozzle ■ High-pressure gun
- On/off switch (splashproof)
- Practical cable and hose winding on the unit for clean and space-saving storage
- Additional accessories can be stored on the unit
- Incl. carrying handle
- 230 V, 50 Hz, 1400 W
- WxHxD approx. 255 x 480 x 245 mm



Incl. cleaning agent bottle (300 ml)



Incl. practical cable reel



Mobile use – gentle and powerful cleaning

Steam mop **DR 904 CB**







- Steam cleaner cleans, disinfects and removes grease at 100 °C without grease marks and residues
- Suitable for different surfaces: e.g. laminates, wooden floors, marble, rubber, slate, ceramics
- Cleans fabric surfaces such as carpets, mats and cushions
- Environmentally friendly and hygienic cleaning without the use of chemicals
- Kills bacteria through high steam power
- Maximum disinfection and intensive cleaning
- Ready to use in around 30 seconds
- Approx. 300 ml water tank
- Use for up to 30 min. on a full tank
- Up to 25 g steam/min.
- Carpet glider attachment
- Aluminium telescopic tube
- Removable handle and nozzle for easy use by hand
- Accessories: 2x microfiber cloth, measuring beaker, window cleaner, nozzle, brush
- Long lead, approx. 5.0 m
- Electric lead take-up
- Fire protection fuse
- 220-240 V, 50/60 Hz, 1500 W
- WxHxD approx. 260 x 1200 x 210 mm







Window cleaner WC 908 CB

- Rechargeable battery-operated window cleaner set for daily use
- Streak-free, time-saving, and hygienic cleaning for example of flat surfaces, windows, glass doors, mirrors, shower stalls, car windows etc.
- 2-in-1 cleaning/suction function
 - drip-free cleaning by 270 mm wide suction nozzle
 - thorough cleaning by 310 mm wide micro fleece attachment
- High-power ni-mh battery for up to 40 min. cleaning time
- Included spraying bottle and micro fleece attachment (machine-washable)
- Easy handling because of low weight (600 g)
- Charging power supply: 230–240 V, 50/60 Hz
- Battery: 3.6 V, 1500 mAh
- WxHxD approx. 270 x 110 x 360 mm







Micro fleece cloth pad for cleaning (310 mm, removable)

Art. no. 609 081



Width suction nozzle for cleaning free of streak (270 mm)

Battery vacuum cleaner CB 967

- With 3 rechargeable Ni-Mh batteries
- Nozzle for small gaps, brush nozzle
- Permanent dust filter, washable
- Charge control lamp (LED)
- Charger mains adapter
- Foot/wall mounting (installation materials not supplied)
- Charger mains adapter: 230 V, 50 Hz
- Rechargeable battery: 3.6 V, 1400 mAh
- WxHxD approx. 100 x 130 x 310 mm





(€ €















Battery wet/dry vacuum cleaner AKS 960 CB

■ Wet/dry vacuum cleaner

- Powerful battery vacuum cleaner with three rechargeable batteries
- Permanent dust filter, washable
- Charge indicator light (LED)
- Charger mains adapter
- Accessories: Recess nozzle, attachment for wet vacuuming, wall mounting
- Charger mains adapter: 230 V, 50 Hz
- Rechargeable battery: 3.6 V, 1400 mAh
- WxHxD approx. 110 x 130 x 380 mm

Battery vacuum cleaner AKS 713 CB

- Wet/dry vacuum cleaner
- Powerful battery vacuum cleaner with 10 rechargeable batteries
- Permanent dust filter (washable)
- Charge control lamp (LED)
- 12 V and battery operation possible
- Direct-Drive function: with fully discharged battery, the vacuum cleaner can be used immediately in 12 V operation
- Cable storage compartment
- Accessories: 2x crevice nozzle (1x 13 cm, 1x 26 cm), attachment for wet vacuuming, brush nozzle, 12 V adapter cable
- Charger mains adapter: 230 V, 50 Hz
- Rechargeable battery: 12 V / Battery (NiMh), 1400 mAh
- WxHxD approx. 125 x 130 x 400 mm

Hand vacuum cleaner CB 947

- Hand vacuum cleaner for vacuuming of: furniture, upholstery, frames, curtains, books, computers, cars, and much more
- Compact size: 24 x 12 x 15 cm
- Permanent dust filter
- Easy to clean
- Large operation range (6 m cable)
- Low wight
- Vertical storage (space saving)
- Accessories: flexible "vacuum snout" with crevice nozzle, small and large brush, shoulder strap
- 230 V, 50 Hz, 700 W max.
- WxHxD approx. 110 x 185 x 360 mm













Attachment for wet



360° brush nozzle









Art. no. 609 600 4 004 470 096 002

Art. no. 607 139 4 004 470 071 399



Art. no. 609 470 4 004 470 094 701



PU₆







BOMANN®



Incl. battery vaccum cleaner



Charging station suitable for wall mounting



Space-saving folding handle

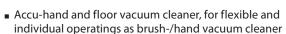












- Permanent dust filter (washable)
- Powerful 12 V, 1800 mAh Accus
- LED charge level indicator (illuminated)
- 12 V and battery operation possible
- Cable free (for flexible use)
- 180° rotatable double joint for optimal mobility
- Bagless filter technology
- Incl. telescopic crevice nozzle and electrical, rotating turbo floor brush
- Charging station suitable for wall mounting (incl. mounting material)
- Space-saving folding handle
- Charger mains adapter: 100-240 V, 50/60 Hz
- Rechargeable battery: 12 V, 1800 mAh
- WxHxD approx. 130 x 1120 x 270 mm (extended)



180° rotatable double joint for



Electrical, rotating turbo floor brush



Incl. electrically rotating turbo floor brush



LED front light for better illumination of dark areas



Incl. flexible brush for corners and edges

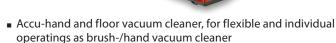


2-fold accessories: combined brush/crevice nozzle

Battery floor vaccum



BS 1949 A CB



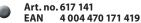
■ Bagless Cyclon Twin Spin technique allows continual high suction power

2in1

- Bagless filter technology
- Powerful lithium-ion battery 21,6 V, 2200 mAh accu
- Running time approx. 30 min
- 2 suction levels (turbo function electrically switchable
- LED battery charge condition indicator (illuminated)
- Cable free (for flexible use)
- HEPA-Filter
- Aluminium suction tube
- Easy to clean
- Low weight
- Charging station suitable for wall mounting (incl. mounting material)
- Incl. electrically rotating turbo floor brush with LED front light for better illumination of dark areas
- Incl. flexible brush for corners and edges
- Accessories: aluminium suction tube, wall mount, special brush, combined brush/crevice nozzle
- Charger mains adapter: 230–240 V, 50 Hz
- Rechargeable battery: 21,6 V, 2200 mAh
- WxHxD approx. 200 x 1050 x 260 mm (with suction tube)

4 004 470 194 968

Powerful Lithium-ion battery 21.6 V / 2200 mAh



PU 1

Art. no. 619 497 4 004 470 194 975 Art. no. 619 496

PU₂

PU₂







Incl. brush tool



Incl. crevice tool



Big operating range (6.5 m connection cable)



Incl. wall mount

84



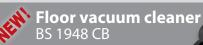
Eco-Cyclon filter technology









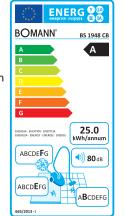




- Eco-Cyclon
- Also suitable as hand vacuum cleaner for vacuuming of: furniture, upholstery, frames, curtains, books, computers, cars and much more
- Multi filter system
- HEPA-Filter
- Two part aluminium tube (40–85 cm)
- Big operating range (6.5 m connection cable)
- Switchable floor brush
- Easy to clean
- Low weight
- Incl. wall mount (space saving)
- Accessories: Two part aluminium tube, wall mount, brush tool, crevice tool, floor brush
- 220-240 V, 50/60 Hz, 600 W
- WxHxD approx. 230 x 1300 x 130 mm (with suction tube)



Incl. floor brush (switchable)



Floor vacuum cleaner BS 9021 CB

- Floor vacuum cleaner with energy-saving 700 watt
- 4-fold microfilter system
- Metal telescopic tube
- Switchable floor brush
- Dust bag change indicator
- Practical carrying handle
- Automatic cable rewind
- Space-saving parking aid
- Dual accessory: combined brush/crevice nozzle
- 220-240 V, 50/60 Hz, 700 W
- Wx Hx D approx. 245 x 229 x 316 mm

Spare bags:

SSB 101

282 047 Art. no.

4 006 160 820 478 **EAN**



Art. no. 619 489

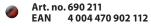
EAN 4 004 470 194 890

Art. no. 619 483 4 004 470 194 838

PU 2

PU₂







BOMANN®

85









ELECTRONIC

Floor vacuum cleaner BS 9019 CB

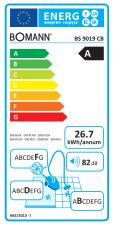
- Floor vacuum cleaner with energy-saving 700 watt
- 5-layer micro-filter system
- Stainless steel suction tube
- Switchable floor brush
- Dust bag change indicator
- Practical carrying handle
- Automatic cable rewind
- Space-saving parking aid
- 2-fold accessories: combined brush/crevice nozzle
- 220-240 V, 50/60 Hz, 700 W
- WxHxD approx. 256 x 205 x 310 mm

Spare bags:

SSB 98

Art. no. 282 193

EAN 4 006 160 821 932



Floor vacuum cleaner BS 9014 CB

- Electronic power adjustment
- 4-layer micro-filter system
- Includes HEPA exhaust filter
- Stainless steel suction tube (approx. 84 cm lenght
- Extra large operation range (approx. 8.30 m)
- Switchable floor brush
- Dust bag change indicator
- Rubberized rollers (ideal for sensitive floors)
- Practical carrying handle
- Automatic cable rewind
- Space-saving parking aid
- Integrated accessory tray
- 2-fold accessories: combined brush/crevice nozzle
- 220-240 V, 50/60 Hz, 800 W
- WxHxD approx. 255 x 205 x 370 mm

Spare bags:

SSB 98

Art. no. 282 193

EAN 4 006 160 821 932



Art. no. 690 195

4 004 470 901 955

PU₁









ELECTRONIC



Floor vacuum cleaner BS 9010 CB

- Electronic power adjustment
- 4-layer micro-filter system
- Includes HEPA exhaust filter
- Stainless steel suction tube (approx. 85 cm lenght
- Extra large operation range (approx. 8.30 m)
- Switchable floor brush
- Dust bag change indicator
- Rubberized rollers (ideal for sensitive floors)
- Practical carrying handle
- Automatic cable rewind
- Space-saving parking aid
- Integrated accessory tray
- 2-fold accessories: combined brush/crevice nozzle
- 230 V, 50 Hz, 800 W
- WxHxD approx. 280 x 240 x 460 mm

Spare bags:

SSB 101

86

282 047 Art. no.

EAN 4 006 160 820 478



Floor vacuum cleaner BS 9020 CB

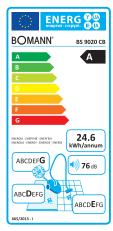
- Floor vacuum cleaner with energy-saving 700 watt
- Electronic power adjustment
- 5-layer micro-filter system
- Includes HEPA exhaust filter
- Stainless steel suction tube (approx. 84 cm lenght
- Extra large operation range (approx. 8.30 m)
- Switchable floor brush
- Incl. parquet brush
- Dust bag change indicator (electronic)
- Rubberised rollers (ideal for sensitive floors)
- Practical carrying handle
- Automatic cable rewind
- Space-saving parking aid
- 3-fold accessories: crevice nozzle, upholstery nozzle, 360° brush attachment
- 220-240 V, 50/60 Hz, 700 W
- WxHxD approx. 291 x 246 x 457 mm

Spare bags:

SSB 101

282 047 Art. no.

EAN 4 006 160 820 478



Art. no. 690 100

4 004 470 901 009

PU₁

Art. no. 690 206 4 004 470 902 068





BOMANN[®]



Floor vacuum cleaner BS 9015 CB

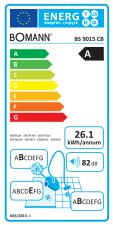
- Floor vacuum cleaner with energy-saving 700 watt
- Electronic power adjustment
- 4-layer micro-filter system
- Includes HEPA exhaust filter
- Stainless steel suction tube (approx. 84 cm lenght
- Extra large operation range (approx. 8.30 m)
- Switchable floor brush
- Dust bag change indicator
- Rubberized rollers (ideal for sensitive floors)
- Practical carrying handle
- Automatic cable rewind
- Space-saving parking aid
- 2-fold accessories: combined brush/crevice nozzle
- 220-240 V, 50/60 Hz, 700 W
- WxHxD approx. 295 x 215 x 450 mm

Spare bags:

SSB 101

Art. no. 282 047

4 006 160 820 478 **EAN**



Floor vacuum cleaner BS 9022 CB

- Eco-Cyclon floor vacuum cleaner with energy-saving 700 Watt
- Bagless filter technology
- 4-fold microfilter system
- Includes HEPA filter
- Metal telescopic tube
- Switchable floor brush
- Rubberised rollers (ideal for sensitive floors)
- Practical carrying handle
- Automatic cable rewind
- Space-saving parking aid
- Dual accessory: combined brush/crevice nozzle
- 220-240 V, 50/60 Hz, 700 W
- WxHxD approx. 235 x 290 x 365 mm



Art. no. 690 151

4 004 470 901 511 PU₁



Art. no. 690 223 EAN 4 004 470 902 235 Art. no. 690 227

4 004 470 902 273

Art. no. 690 226 4 004 470 902 266 87





- Eco-Cyclon twin spin floor vacuum cleaner with energy-saving 700 Watt
- Bagless Cyclon Twin Spin technique allows continual high suction power
- Electronic power adjustment
- 4-fold filter system
- Stainless steel telescopic tube (approx. 92 cm lenght)
- Extra-large operation range (approx. 8.30 m)
- Switchable floor brush
- Incl. parquet brush
- Rubberised rollers (ideal for sensitive floors)
- Practical carrying handle
- Automatic cable rewind
- Space-saving parking aid
- Dual accessory: combined brush/crevice nozzle
- 220-240 V, 50/60 Hz, 700 W
- WxHxD approx. 250 x 330 x 380 mm



Incl. parquet brush



Floor vacuum cleaner BS 9018 CB

- Floor vacuum cleaner with energy-saving 700 Watt
- Electronic power adjustment
- Includes 2 HEPA filter
- Height-adjustable telescopic tube
- Switchable floor brush
- Bagless filtertechnology (no need to purchase dust bags)
- Easy-to-empty, transparent dust-collecting container replaces conventional dust bag
- Tank volume: 1.25 l
- Motor protection filter (washable)
- Rubberised rollers (ideal for parquet floors)
- Automatic cable rewind
- Space-saving parking aid
- 3-fold accessories: combined brush/crevice nozzle, upholstery nozzle
- 220-240 V, 50/60 Hz, 700 W
- WxHxD approx. 365 x 265 x 285 mm





EAN 4 004 470 902 778 Art. no. 690 279

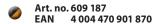
4 004 470 902 792

PU 1

PU₁

PU 1











Wet and dry vacuum cleaner BS 9000 CB

- Stainless steel housing
- Large and comfortable wet and dry vacuum cleaner with powerful 1400 watt max.
- Tank capacity: approx. 20 litres
- Multi filter system
- Incl. blower function, e.g. for easy removal of leaves
- Draws coarse dirt as effectively as liquids
- Optimal stability through 4 rollers
- Deflection rollers (360°) allow smooth and flexible working
- 2-part robust suction tube
- Overflow protection by float valve
- Practical holder on the vacuum cleaner for quick access and tidied accessory
- 5 m cable allows large operation range
- Accessories: brush/crevice nozzle, wet/dry brush, washable permanent filter
- **220–240 V, 50/60 Hz, 1200–1400 W**
- WxHxD approx. 405 x 530 x 405 mm

Electronic bathroom scale PW 1417 CB

- Electronic glass bathroom scale with easy-to-read LCD
- Weighing units in kg, lb, st (convertible)
- Measurement range of 2.5–150 kg (subdivided into 100 g steps)
- Low-maintenance standing surface
- Non-slip feet ensuring secure base
- Automatic switch-off (prolongs battery life)
- Battery operation: 1x CR 2032 (battery not included)
- WxHxD approx. 330 x 25 x 300 mm

4 004 470 141 719

PU₆





Also ideal for the use onlaminate, carpets etc.



Accessories: brush nozzle and crevice nozzle







Electronic bathroom scale PW 1418 CB

90

- Electronic glass bathroom scale with easy-to-read LCD display
- Weighing units in kg, lb, st (convertible)
- Measurement range of 2.5–150 kg (subdivided into 100 g steps)
- Low-maintenance standing surface
- Non-slip feet ensuring secure base
- Automatic switch-off (prolongs battery life)
- Battery operation: 1x CR 2032 (battery not included)
- WxHxD approx. 320 x 25 x 320 mm

Foot massager FM 8000 CB

- Intense whirlpool effect
- Massage burls for stimulating the foot reflex zones
- Additional massage roller, detachable, for selective foot reflex zone massage
- Heated footrest
- 4-level switches:
 - 0 = off
 - 1 = massage,
 - 2 = warm/whirl
 - 3 = warm/whirl/massage
- Can be used with and without water
- Splash guard, detachable
- Water level mark
- Spout
- Large rubber feet for slip-proof stand
- 230 V, 50 Hz, 90 W
- WxHxD approx. 300 x 120 x 380 mm



4 004 470 141 818

PU₆









Nose and ear hair remover NE 80<u>08</u> CB

- Conveniently and simply removes troublesome hairs in the nose and ears
- Includes light for improved personal grooming
- Removable fine-steel shearing head for cleaning
- On/off switch
- Incl. covering cap for the shearing head
- Battery operation: 1x 1.5 V (AA) (batteries not included)
- WxHxD approx. 30 x 130 x 35 mm

Hair and beard trimmer HSM 8006 CB

- Stainless steel precision shaving head for uniform haircut
- Stainless steel blade
- Stepless cutting lenght adjustment for efficient use of the comb attachments
- 4 comb attachments: 3, 6, 9, 12 mm
- Rubberized inlay for non-slip handling
- Accessories:
 - 4 comb attachments
 - Cleaning brush
 - Shearing head protection
 - Hanging loop
- 230-240 V, 50 Hz, 9 W
- WxHxD approx. 65 x 200 x 55 mm

Hair trimmer set HSM 8007 NE CB

Hair and beard trimmer:

- Stainless steel precision shaving head for uniform haircut
- Stainless steel blade
- Stepless cutting lenght adjustment for efficient use of the comb attachments
- 4 comb attachments: 3, 6, 9, 12 mm
- Soft touch inlay for non-slip handling
- Accessories: 4 comb attachments, cleaning brush, shearing head protection, comb, hanging loop
- 230-240 V, 50 Hz, 9 W
- WxHxD approx. 65 x 200 x 55 mm

■ Nose and ear hair remover:

- Gently and comfortably removes unsightly nose and ear hair
- Stainless steel shaving head, can be detached for cleaning
- Incl. cap for shaving head
- Battery operation: 1x 1.5 V (AA) (batteries not included)
- WxHxD approx. 30 x 130 x 30 mm













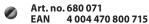


Art. no. 680 080 4 004 470 800 807

PU 12

Art. no. 680 061 4 004 470 800 616

PU 12













Hot air styler 92 CB 856

- 2 power level
- Roll key for accessories
- Ergonomically formed
- Cable with swivel cord 360°
- Safety cut-out
- 220-240 V, 50 Hz, 300 W
- WxHxD approx. 320 x 50 x 50 mm

Hot air styler HAS 887 CB

- Powerful 500 watt motor
- 2 power level + cold level Cool Shot
- Incl. 3 accessories: volume styler, round brush, regular brush
- Roll-out button for attachments
- Switchable voltage
- Overheating protection
- 115/220-240 V, 50/60 Hz, 500 W
- WxHxD approx. 305 x 45 x 45 mm



Incl. volume styler, round brush, regular brush



.....



BOMANN®

93



Travelling hair dryer CB 818

- Compact sports hair dryer
- 2 power level
- Removable shaping nozzle
- Switchable voltage
- Ring for hanging up
- Practical transparent bag
- 120/220-240 V, 50/60 Hz, 1200 W
- WxHxD approx. 130 x 195 x 70 mm

Hair dryer HT 8002 CB

- Compact travelling hair dryer
- 2 temperature/power settings
- Removable shaped nozzle, rotatable through 360°
- Rubber profile on the casing avoid slipping
- Overheating protection
- Hanging loop
- 230 V, 50 Hz, 1200 W
- WxHxD approx. 111 x 210 x 75 mm

Hair dryer HTD 8005 CB

- Compact travelling hair dryer
- Folding handle
- 2 temperature/power settings
- Removable shaped nozzle, rotatable through 360°
- Soft touch housing rubberised surface to prevent slipping when putting down
- Includes volume diffuser and seethrough bag for practical storage and when travelling
- Switchable voltage: 110/230 V
- Hanging loop
- 110/230 V, 50/60 Hz, 1100–1200 W
- WxHxD approx. 170 x 235 x 75 mm

680 056





Ion technology function

Professional hairstyler HTD 889 CB

- Professional hairstyler with 2000 watt max.
- 3 temperature/power settings
- 2 speed settings
- Cool Shot

94

- Professional volume diffuser and shaping nozzle
- Air intake filter, removable
- Rubberised housing
- Avoid slipping
- Soft-touch grip
- Overheating protection
- Hanging loop
- **220–240 V, 50/60 Hz, 1800–2000 W**
- WxHxD approx. 270 x 270 x 90 mm

Professional hairstyler HTD 899 CB

- Professional hairstyler with 2200 watt
- 3 temperature/power settings
- 2 speed level
- Cool Shot
- Professional volume diffuser and shaping nozzle
- Air intake filter, removable
- Screw-in handle (space-saving)
- Soft touch housing rubberized surface prevents slipping
- Includes travel bag with pull cord
- Safety thermal cut-out
- Hanging loop
- 220-240 V, 50/60 Hz, 2200 W
- WxHxD approx. 245 x 255 x 85 mm

Hair dryer HT 1844 CB

- Professional hair dryer with powerful 2100 watt
- Ion technology function improved possibilities of hairstyling thanks to antistatic effect, the hair is not dried out and becomes smooth and shiny
- 3 temperature/power settings
- 2 speed settings
- Cool Shot
- Shaped nozzle, 360° swiveling (removable)
- LED pilot lamp
- Overheating protection
- Hanging loop
- **230 V, 50 Hz, 2100 W**
- WxHxD approx. 220 x 255 x 90 mm











Art. no. 608 891

PU 6

Art. no. 608 996





PU₆










Table fan VL 1137 CB

- Oscillating (can be switched off)
- Adjustable angle of inclination
- Metal protection grid
- Safe base
- Ø approx. 23 cm
- 2 speed level
- 3-level switches (0-1-2)
- Practical carrying handle
- 220-240 V, 50/60 Hz, 30 W
- WxHxD approx. 275 x 375 x 220 mm

Table fan VL 1138 CB

- Oscillating (can be switched off)
- Adjustable angle of inclination
- Metal protection grid
- Safe base
- Ø approx. 30 cm
- 3 speed level
- 4-level switches (0-1-2-3)
- Practical carrying handle
- 220-240 V, 50/60 Hz, 40 W
- WxHxD approx. 340 x 480 x 245 mm

Standing fan VL 1139 S CB

- Oscillating (can be switched off)
- Height-adjustable
- Adjustable angle of inclination
- Metal protection grid
- Safe base
- Ø approx. 40 cm
- 3 speed level
- 4-level switches (0-1-2-3)
- Practical carrying handle
- 220-240 V, 50/60 Hz, 45 W
- WxHxD approx. 430 x 1250 x 640 mm















(€ €

Art. no. 611 370

PU 4

4 004 470 611 380 (€ €

Art. no. 611 380



Art. no. 611 390 4 004 470 611 397

PU₃







Air dehumidifier LE 1150 CB

96

- Dehumidification power: 12 L/24 h
- Air circulation in m³: Level 1: approx. 100 m³/h
- Level 2: approx. 140 m³/h
- LED display (blue illuminated)
- Humidity indicator
- Electronic humidity control
- The desired humidity can be set from 40 to 80 %
- 24 hour timer
- 1 L water tank (detachable)
- Fold-out carrying handle
- Convenient rollers
- Automatic stop + warning signal with full tank
- Low noise
- Removable air filter (easy to clean)
- Hose connector for permanent water drain
- Incl. water hose (1 m)
- On/off switch
- Coolant: R134A
- Ideal for rooms up to 15 m²
- 220-240 V, 50 Hz, 220 W
- WxHxD approx. 280 x 520 x 185 mm



LED display



Hose connector for permanent water drain

Fan heater HL 1095 CB

- 2 heat settings (1000/2000 watt max.)
- Cold (ventilator)
- Infinitely adjustable thermostat
- Indicator light
- 2 different ways of setting up
- Safe base
- Sturdy carrying handle
- Overheating protection
- **220–240 V, 50 Hz, 1800–2000 W**
- WxHxD approx. 248 x 120 x 250 mm

Fan heater HL 1096 CB

- 2 heat settings (1000/2000 watt)
- Cold (ventilator)
- Infinitely adjustable thermostat
- Indicator light
- Safe base
- Sturdy carrying handle
- Overheating protection
- **220–240 V, 50 Hz, 1800–2000 W**
- WxHxD approx. 230 x 138 x 262 mm





2 different ways of setting up



PU 2

Art. no. 610 950 4 004 470 109 504



Art. no. 610 960 4 004 470 109 603











Ceramic fan heater HL 1097 CB

- PTC ceramic heater element for healthy, safe, quiet and efficient heating
- Low dust accumulation
- Quick and effective heating
- Long service life
- Robust and durable
- 7 level switches
- 2 heat settings (750/1500 W)
- Oscillating (can be deactivated)
- Cold setting (fan blower)
- Steplessly adjustable thermostat
- Safety switch for fire protection
- Stable stand
- Robust carry handle (foldable)
- Overheat protection
- 220-240 V, 50 Hz, 1500 W
- WxHxD approx. 191 x 267 x 141 mm



- PTC ceramic heater element for healthy, safe, quiet and efficient heating
- Low dust accumulation
- Quick and effective heating
- Robust and insensitive by durable ceramic heater
- 4 level switches
- 2 heat settings (1000/2000 W)
- Adjustable angle of inclination (90°)
- Cold setting (fan blower)
- Steplessly adjustable thermostat
- High stability due to sturdy metal frame
- Robust carry handle
- Overheating protection
- 220-240 V, 50 Hz, 2000 W
- WxHxD approx. 210 x 217 x 160 mm



Art. no. 610 971

4 004 470 109 719











98

- Suitable for cooling and warming
- Perfect for camping, travel and shopping
- Capacity (gross capacity): ca. 25 litre max.
- Even cooling by integrated fan
- Powerful, maintenance-free Peltier cooling/heating system
- Energy saving function
- Double walled plastic casing with high quality isolation
- Special sealing rubber in the lid reduces condensation
- Control lights for cooling and warming function
- Foldable handle
- Removable lid
- Accessory: 12 V connecting cable (detachable),
 230 V connecting cable (detachable)
- Power supply:
 - Mains adapter connection:
 DC 12 V, 40/48 W
- Mains adapter connection:
 AC 220–240 V, ~ 50/60 Hz,
 52/58 W, 11 W (ECO mode)
- WxHxD approx. 405 x 435 x 300 mm
- Energy class: A+



For all standard 0.75 / 1.0 / 1.5 - litre bottles



Cool box KB 9487 CB

- Suitable for cooling and warming
- Perfect for camping, travel and shopping
- Capacity (gross capacity): ca. 30 litre max.
- Even cooling by integrated fan
- Powerful, maintenance-free Peltier cooling/heating system
- Energie saving function
- Double walled plastic casing with high quality isolation
- Special sealing rubber in the lid reduces condensation
- Control lights for cooling and warming function
- Foldable handle
- Removable lid
- Cable storage compartment
- Accessory: 12 V connecting cable, 230 V connecting cable
- Power supply:
 - Mains adapter connection:
 DC 12 V, 40/48 W
 - Mains adapter connection:
 AC 220–240 V, ~ 50/60 Hz,
 52/58 W, 8 W (ECO mode)
- WxHxD approx. 405 x 435 x 300 mm
- Energy class: A++



For all standard 0.75 / 1.0 / 1.5 - litre bottles





Art. no. 694 861

4 004 470 948 615

PU 1



Art. no. 694 871 EAN 4 004 470 948 714



BOMANN[®]

99





Wine cooler KSW 344

- Bottle capacity: 16 at 0.75 litres
- Net capacity: 46 litres
- Control panel with LED-display (blue illuminated)
- Electronical temperature setting and -control
- Eco-friendly, without coolant

General

- Wine storage cabinet
- Thermoelectric cooling
- Climate class N (+16 °C to +32 °C)
- Low-noise 43 dBA, without vibration
- Without compressor

Features

- Digital temperature settings and display (blue illuminated)
- Temperature settings from +11 °C to +18 °C, max. 14 °C below ambient temperature
- LED interior light (separate switchable)
- 3 removable shelves made of chrome (W 35.0 x D 26.5 cm)
- Double pane door with recessed handle
- Housing black color, door frame in silver color
- Adjustable feet
- 230 V~, 70 W
- WxHxD approx. 420 x 520 x 480 mm



Wine cooler **KSW 345**


- Bottle capacity: 18 at 0.75 litres
- Net capacity: 54 litres
- Control panel with LED-display (blue illuminated)
- Electronical temperature setting and -control
- Eco-friendly, without coolant

General

- Wine storage cabinet
- Thermoelectric cooling
- Climate class N (+16 °C to +32 °C)
- Low-noise 39 dBA, without vibration
- Without compressor

Features

- Digital temperature settings and display (blue illuminated)
- Temperature settings from +11 °C to +18 °C, max. 14 °C below ambient temperature
- LED interior light (separate switchable)
- 5 removable shelves made of chrome (W 27.5 x D 26.5 cm)
- Double pane door with recessed handle
- Housing black color, door frame in silver color
- Adjustable feet
- 230 V~, Connection power: 70 W
- WxHxD approx. 345 x 636 x 515 mm



Art. no. 734 400

4 004 470 734 409

PU₁

Art. no. 734 500 4 004 470 734 508







Replacement bottle/ Replacemant jars

Replacement cartridges

Spare rolls for bag sealer

Replacement bottle for Smoothie maker SM 386 CB

Art. no. 264 559

EAN 4006 160 645 590

DBS 778 CB, DBS 783 CB Art. no. 8 934 610

EAN 4006 160 632 583

Replacement cartridges for

Replacement cartridges for

Spare rolls for FS3261

Art. no.: 8 900 216

EAN 4 006 160 900 217 PU 10

Replacement jars for Yoghurt-Maker JM 1025 CB

Art. no. 251 125

EAN 4006 160 511 253

PU 4

PU 6

DBS 792 CB, DBS 1793

Art. no. 8 936 110

EAN 4006 160 632 606

PU 3



You will find other accessory articles under www.bomann.de

Dust bags

Vacuum cleaners	Article no.	EAN no.	Bomann type	Swirl type
BS 902 CB	282 193	4004470821932	SSB 98	Y 98
BS 911 CB	282 047	4006160820478	SSB 101	Y 05
CB 925	309 250	4004470309256	B 45	Y 101
CB 917 / CB 918 / CB 929	282 049	4006160820492	SSB 104	Y 104
CB 940	282 047	4006160820478	SSB 101	Y 93
CB 941	309410	4004470309416	B 49	Y 101
CB 942	282 047	4006160820478	SSB 101	Y 101
CB 946	282 193	4006160821932	B 52/SSB 98	Y 98
CB 948	282 047	4006160820478	SSB 101	Y 101
CB 949	282 047	4006160820478	SSB 101	Y 05
CB 950	282 207	4006160822076	SSB 30	Y 30
CB 952 / CB 953	282 049	4006160820492	SSB 104	Y 104
CB 957	282 047	4006160820478	SSB 101	Y 101
BS 961 CB	282 047	4006160820478	SSB 101	Y 101
CB 962	282 049	4006160820492	SSB 104	Y 104
CB 965	282 047	4006160820478	SSB 101	Y 93
CB 966	282 047	4006160820478	SSB 101	Y 05
BS 968 CB	282 193	4006160821932	SSB 98	Y 298
BS 973 CB / BS 986 CB	282 193	4006160821932	SSB 98	Y 298
BS 974 CB	282 193	4006160821932	SSB 98	Y 298
BS 976 CB	_	_	-	Y 293
BS 980 CB	282 047	4006160820478	SSB 101	Y 50
BS 981 CB	_	-	-	R 23
BSS 982 CB	8126102	-	BSS 1261	R 23
BS 985 CB / BS 988 CB	282 047	4006160820478	SSB 101	Y 93
BS 987 CB	282 047	4006160820478	SSB 101	Y 101
BS 989 CB / BS 9014 CB / BS 9019 CB	282 193	4006160821932	SSB 98	Y 98
CB 991	282 047	4006160820478	SSB 101	Y 05
CB 992	282 193	4006160821932	SSB 98	Y 98
CB 993	282 207	4006160822076	SSB 30	Y 230
BS 9010 CB / BS 9011 CB / BS 9015 CB / BS 9020 CB	282 047	4006160820478	SSB 101	-





Vacuum cleaners	Article no.	EAN no.	Bomann type
BS 912 CB	8912800	-	Filterset BS 1280
CB 954	282 840	4 006 160 828 405	Filterset BS 1228
CB 955	612 290	4006160122909	Filterset BS 1229
CB 956	282 862	4006160828627	Filterset BS 1236
BS 958 CB	282 918	4006 160 829 181	Filterset BS 1273
CB 964	282 886	4006160828863	Filterset BS 1240
BS 970 CB	271 576	4006 160 715 767	Filterset BS 1247
BS 971 CB	282 906	4006160829068	Filterset BS 1248
BS 972 CB	282 907	4006160829075	Filterset BS 1249
BS 975 CB	282 914	4006160829143	Filterset BS 1253
BS 979 CB	271 596	4006160715965	Filterset BS 1256
BS 983 CB	282 907	4006160829075	Filterset BS 1249
BS 984 CB	271 575	4006160715750	Filterset BS 1255
CB 997	282 850	4006160828504	Filterset BS 1234

HEPA-filter

Vacuum cleaners	Article no.	EAN no.	Bomann type
CB 939	209 390	4004170093905	-
CB 950	282 203	4006160822038	Filter BS 1224







TECHNICAL DATA FOR VACUUM CLEANERS Commission Delegated Regulation (EU) No. 665/2013

Bomann						
Model	BS 9010 CB	BS 9014 CB	BS 9015 CB	BS 9018 CB	BS 9019 CB	BS 9020 CB
Energy efficiency class¹)	A	A	А	А	А	А
Energy consumption						
Annual energy consumption ²) kWh/ye	ear 26.5	27.0	26.1	26.7	26.7	24.6
Cleaning performance class		,		,	,	,
Carpet cleaning performance class	D	F	E	E	D	D
Hard floor cleaning performance class	В	В	В	В	В	E
Dust re-emission class	С	F	В	С	F	G
Sound power level dB(A) re 1p	oW 81	82	82	76	82	76
Rated input power	W 800	800	700	700	700	700

Bomann					'	
Model	BS 9021 CB	BS 9022 CB	BS 9027 CB	BS 1948 CB		
F						
Energy efficiency class¹)	A	A	A	A		
Energy consumption						
Annual energy consumption²) kWh/yea	r 27.7	27.0	28.0	25.0		
Cleaning performance class						
Carpet cleaning performance class	E	D	Е	E		
Hard floor cleaning performance class	A	A	D	В		
Dust re-emission class	G	G	G	F		
Sound power level dB(A) re 1pV	/ 88	83	85	80		
Rated input power V	700	700	700	600		

The device meets the European standards and directives in the current version at delivery: - Low Voltage Directive (LVD) 2006/95/EC - Electromagnetic Compatibility (EMC) Legislation Directive 2004/108/EC - Ecodesign requirements for vacuum cleaners COMMISSION REGULATION (EU) No 666/2013

A (highest efficiency) to G (lowest efficiency).
 Indicative annual energy consumption (kWh per year), based on 50 cleaning tasks.
 Actual annual energy consumption will depend on how the appliance is used.

TECHNICAL DATA FOR HOUSEHOLD REFRIGERATORS Commission Delegated Regulation (EU) No. 1060/2010

Bomann					
Model		KB 9486 CB	KB 9487 CB	KSW 344	KSW 345
Category ¹)		10	10	2	2
Energy efficiency class²) A+++ (highest efficiency) to G (lowest efficiency)		A +	A++	А	В
Consumption data					
Annual energy consumption ³)	kWh	97	70	131	189
Net capacity cooling total	I	25	30	46	54
Net capacity freezing	Ţ	-	-	-	-
Star rating ⁴)		-	-	-	-
Frost-free		-	-	-	-
Temperature rise time	h	-	-	-	-
Freezing capacity	kg/ 24 h	-	-	-	-
Climate class ⁵)		SN/N	SN/N	N	N
Noise level c	dB(A) re 1pW	35	35	43	39
Design		mobile	mobile	-	-

U Category: 1 = Refrigerator with one or more fresh-food storage compartments, 2 = Refrigerator-cellar, Cellar and Wine storage appliances, 3 = Refrigerator-chiller and Refrigerator with a Category: 1 = Refrigerator with one or more fresh-food storage compartments, 2 = Refrigerator-cellar, Cellar and Wine storage appliances, 3 = Refrigerator-chiller and Refrigerator with a O-star compartment, 4 = Refrigerator with a one-star compartment, 5 = Refrigerator-chiller and Refrigerator with a three-star compartment, 7 = Refrigerator-freezer, 8 = Upright freezer, 9 = Chest freezer, 10 = Multi-use and other refrigerating appliances.
 A+++ (highest efficiency) to G (lowest efficiency).
 Annual energy consumption, XYZ" kWh per year based on standard test results for 24 h. Actual energy consumption will depend on how the appliance is used and where is located.
 * = compartment: a frozen-food storage compartment in which the temperature is not warmer than -6°C.
 **** = compartment: a frozen-food storage compartment in which the temperature is not warmer than -18°C.
 (*)**** = food freezer compartment in which the temperature is not warmer than -18°C.
 Climate class SN: ambient temperature of +10°C up to +32°C.
 Climate class SN: ambient temperature of +16°C up to +38°C.
 Climate class T: ambient temperature of +16°C up to +43°C.

104

106



Headquarter



Logistic Center (approx. 60.000 m²)



Showroom



Quality assurance

BOMANN[®]

C. Bomann GmbH Heinrich-Horten-Straße 17 47906 Kempen Germany

Telephone: +49 2152 8998-0 Telefax: +49 2152 8998-911

mail@bomann.de www.bomann.de